Ajibola wahab

# SIGNAL PROCESSING OF INFORMATION FOR DIGITAL BROADCASTING. Case Study: Nigeria and Kenya

Thesis

**CENTRAL OSTROBOTHNIA UNIVERSITY OF APPLIED SCIENCES** 

**Degree Programme in Information Technology** 

December 2015



# ABSTRACT

Kokkola- Pietarsaari	Date December 2015	<b>Author/s</b> Ajibola Wahab
Degree programme Information Technology		
Name of thesis Signal processing of information for dig	ital broadcast: Case st	udy of Nigeria and Kenya
Instructor Kauko Kolehmainen		<b>Pages</b> [79]
Supervisor Johnny Vidjeskog		
telecommunication to provide more value multiple channels for customers to choor digital migration and policy implication	ose. The aim of this the	
multiple channels for customers to choo	ose. The aim of this the s. signatory to the ITU ar sting to the digital broa lers from different inte	sis is to assess the status of ad which has been in the adcasting. Many challenges
dentifying the various challenges and o	This thesis discusses th	ne digital migration,

1	INTRODUCTION	1
2	LITERATURE REVIEW	4
	2.1 Aspect of signal processing	9
	2.2 Analogue versus Digital Signal Processing	11
	2.3 Properties of Digital vs Analog Signals	14
	2.4 Differences in Usage in Equipment	14
	2.5 Comparison of Analogue vs Digital Quality	16
	2.6 Differences in Applications	16
	2.7 Characteristics of Digital Broadcasting	16
	2.8 Satellite Digital Broadcasting	17
	2.8.1 The Gains of Digital Broadcasting Error! Bookmark no	t defined.
	2.9 The Challenges of Digitization in Nigeria	20
3	RESEARCH METHODOLOGY	23
	3.1 System Analysis	24
	3.1.1 Analysis of the Existing System	25
	3.1.2 Proposed System	25
	3.1.3 Advantages of the Proposed System	27
	3.2 Feasibility Study	28
	3.2.1 Behavioral achievability Economic Feasibility	29
	3.2.2 Technical Feasibility	29
	3.2.3 Behavioral Feasibility	30
4	IMPLEMENTATION AND EVALUATION	31
	4.1 Broadcast Systems	31
	4.2 Signal Flow in a Digital Broadcasting Transmitter and Receiver Sy	
	4.3 Broadcast Transmission Standards	33
	The Satellite Standard	33
	4.4 Compression Standards	38
	4.4.1 The Video Compression Challenge	39
	4.4.2 Compression Trade-offs	39
	4.4.3 Standards Bodies	40
	4.4.4 MPEG	42
	4.5 Multiplexing	47
	4.5.1 Types of Multiplexing	48
	4.5.2 Use of Multiplexing in Digital Broadcasting	52 54
	4.6 Channel Coding	54 56
	4.7 Modulation	56 58
	4.7.1 Digital Modulation	58 50
	4.7.2 Fundamental digital modulation methods	59 ()
	4.8 Digital Terrestrial Systems 4.9 Signal Broadcast in the Nte	60 63
	4.9 Signal Broadcast in the Nta 4.9.1 Startimes	63 63
	4.9.1 Startines 4.9.2 Starsat	63 67
_		
5	SUMMARY AND CONCLUSION	68

5.1 Summary	68
5.2 Conclusion	72
5.3 Recommendation	73
5.4 Suggestion(s) for future Research	73
REFERENCES	74

# Graphs

Graph 1: Signal Transmission Using Electronic Signals 10	
Graph 2: Progression of the ITU-T Recommendations and MPEG standards	41
Graph 3: H.264 Block Diagram.	44
Graph 4: Signal flow in a multiplexer	47
Graph 5: Signal flow in a statistical multiplexer.	48
Graph 6: Channel Coding in Digital Communication Systems	54
Graph 7: Digital terrestrial television systems worldwide	61
Graph 8: Digital broadcasting systems Error! Bookmark not defined.	
Graph 9: ISDB-T receiver block diagram	63
Graph 10: Structure of the Digital Broadcast System in Nta Using Startimes	64
Graph 11: The Digital television Chain.	65
Graph 12: Transmission Station	66
Graph 13: Transmission Station	67

# Tables

Table 1: Differences between analogue and digital signal **Error! Bookmark not defined.** 

Table 2: Typical modulation systems and the modes of transmission 59**Error! Bookmark not defined.** 

Table 3: Digital broadcasting system

# **2** LIST OF ABBREVIATIONS

**DTV-** Digital Television DTH- Direct to Home Technology **DTTV-** Digital Terrestrial Television HDTV- High Definition Television SDTV- Standard-Definition Television **ATSC-** Advanced Television Standard Committee NTSC- National Television Standards Committee Standard QAM- Quadrature Amplitude Modulation SFN- Single-Frequency Networks NBC- Nigerian Broadcasting Cooperation **BBC-** British Broadcasting Cooperation **VON-** Voice of Nigeria ITU- International Telecommunication Union FRCN- Federal Radio Corporation of Nigeria STBs- Set Top Boxes SSADM- Structured Analysis and Design Methodology VTR- Video Tape Recorders **QPSK-** Quadrature Phase Shift Keying **TDM-** Time Division Multiplexing FEC- Forward Error Correction ACM- Adaptive Coding and Modulation **OFDM-** Orthogonal Frequency Division Multiplexing CABAC- Context- Adaptive Binary arithmetic Coder **SDM-** Space-Division Multiplexing FDM- Frequency Division Multiplexing CDM- Code Division Multiplexing MIMO- Multiple-Input Multiple-Output Communication WDM- Wavelength-Division Multiplexing **DAB-** Digital Audio Broadcasting FEC- Forward Error Correction **ARQ-** Automatic Repeat-Request VSB- Vestigial Side Band

### **1 INTRODUCTION**

Television transmission dynamics has been seen over the years. This has been evident as it moved from monochrome to color transmission. In Digital Television, which is a technology the NTA is transitioning into so as to achieve digital broadcast, the transmission of audio and video is through digital signals. The reason as to why this is called digital transmission is due to its way of transmission. DTV is a technology that is categorized as advanced in the modern world. It has brought remarkable transformation in television viewing. This has led to the analog method being obsolete.

Terrestrial implementation of DTV technology employs aerial broadcasts to an aerial of a TV. DTH is television programming delivered by an antenna that is outdoor. Antenna is always a parabolic mirror referred to as a satellite dish, and as far as household usage is concerned, a satellite receiver can be in the style of external set-box developed as a Television set box. The TV tuners are also available as a cards and USB sticks that can be fixed on PCs. TV offers a broad range of services and channels. In most cases, these areas are not serviced by terrestrial or connected networks. Via frequency cable television can provide TV programs to consumers through transmissions called radio frequency.

The remote server can do the intelligence. In advanced TVs, there will be a return channel to demand information from a remote server. This may be satellite using existing phone line or link utilizing its system and so forth. These sorts of frameworks are open structures yet there are others which are shut frameworks. In shut frameworks, there are telecast modules on a merry go round, and set-up box catches a module and holds it for connection.

There are two sorts of advanced television, Standard definition (SD) and High definition (HD). Standard definition is a lower type of digital television. The aspect proportion for SD television is 4:3, which is all the more square-like in nature.

High definition is the highest type of advanced television. The aspect proportion for HD is 16:9, which is rectangular like a theater film screen. That is the reason when watching HD pictures on a simple or SDTV we see dark bars on the top and base of the screen.

Contending variations of digital terrestrial TV innovation are utilized over. Advanced Television Standards Committee is the one used as a part of North America and South Korea, advancement from the analogue National Television Standards Committee standard NTSC. ISDB-T is utilized as a part of Japan. With a variety of it utilized as a part of Brazil, Peru, Argentina, Chile, Venezuela, Ecuador and most as of late Costa Rica and Paraguay, while DVB-T is the most pervasive, covering Europe, Australia, New Zealand, Colombia, Uruguay and a few nations of Africa. DMB-T/H is China's standard. Whatever is left of the world remains is undecided, numerous assessing different models. ISDB-T is fundamentally the same to DVB-T and can share front-end collector and demodulator segments. What's more, NTA Startimes is utilizing DVB-T2 that has numerous points of interest over the first form (DVB-T).

DTV is transmitted on radio frequencies through the wireless transmissions that are like standard simple TV, with the essential distinction being the utilization of multiplex transmitters to permit gathering of various channels on a solitary recurrence extent, (for example, a UHF or VHF channel).

The measure of information that can be transmitted (and in this manner the quantity of channels) is straightforwardly influenced by the tweak strategy for the channel. The adjustment strategy in DVB-T2 is COFDM with either 64 or 16 states Quadrature Sufficiency Tweak (QAM). All in all a 64QAM channel is equipped for transmitting a more prominent piece rate, however, is more vulnerable to obstruction. 16 and 64QAM heavenly bodies can be consolidated in a solitary multiplex, giving a controllable corruption to more vital System streams. This is called various leveled tweak. New advancements in pressure have brought about the MPEG-4/AVC standard which empowers three top quality administrations to be coded into a 24 Mbit/s European physical transmission channel.

The DVB-T standard is not utilized for physical computerized TV as a part of North America. Rather, the ATSC standard calls for 8VSB adjustment, which has comparative attributes to the minimal sideband tweak utilized for simple TV. This gives significantly more resistance to obstruction, yet is not invulnerable as DVB-T is to multipath bending furthermore does not accommodate single-recurrence system operation. The study is likewise critical in good that TV and radio are powerful to the point that it can impact and change the states of mind and estimations of the individuals who are presented to it. The work will be of advantage to the media houses and media trough on the procedure required to move from simple to computerized furthermore know the best of principles to use to accomplish a digital broadcast.

#### 2 LITERATURE REVIEW

This section gives a clear description of the brief outline of the literature survey in relation to the study. It gives a literature review on the previous, current and prospective for digitalization which is the milestones of this study. This is the literature review based on the digitalization for broadcasters in Europe, Africa and Middle east.

On June 16, 2006 a determination on digitalization for broadcasters in Europe, Africa and Middle East and also the Islamic Republic of Iran was come to in Geneva, Switzerland at a global meeting composed by the Worldwide Telecom Union (ITU). A due date of seventeenth June, 2015 was settled upon for the viable take off of digitalization of the show media (Faulkner, 1983).

In its quest for resolution, the ITU ultimate deadline entails the digitalization of TV Broadcasting only. In other words, that of Radio was not agreed upon. Moreover, the ITU an additional of five years was the agreement, and that would go to five years to 2020 for several African countries inclusive of Nigeria. Therefore, a good number of countries like 120 including Nigeria signed the digitalization treaty. The report states, to a limited extent: "Digitalization of TV broadcasting by 2015 speaks to a noteworthy historical point towards building up a more evenhanded, just and individuals focused data society. The advanced digital switchovers will jump frog existing advances to unite the detached in underserved and isolated groups and close the digital divide" (Garba, 2012). The Worldwide Information transfers Union (ITU), and assertion further expressed the move from analog to digital television depends on the accompanying reason.

Also, enhancing scope of digital television transmission, guaranteeing that data transfer capacity are accessible for remote broadband administrations, upgrading sound and picture quality, specifically HDTV, empowering more stations (extra substance) and giving liberated access to digital radio transmission (Faulkner, 1983).

It is important to note that Global Update In full demonstration under the mandate of the ITU, the report drafted globally which is under the implementation drive is seen as quite encouraging and this fact is found in the just concluded Digital Dialogue Dubai Conference, 2013. Various places among them The United Kingdom broadcast media succeeded in switching from analogue to digital as from 2005 to 2012. According to Mike Hughes who is the Broadcast Director, Digital UK said there was a team in place to ensure implementation and it comprised of ITV4, BBC, 5,SA/C. Teletext, SDN ARQIVA, and two representatives of manufacturers and retailers.

The project costed a total amount of about \$700 million. Other continents such as Africa has followed suit. Kenya has set record by embracing the digital migration. Daniel Obam, National Communications Secretariat reported that Kenya had embraced the phased migration and had set up a plan to see the project implemented (Digitalkenya, 2015) The plan would see 10 cities within the country switch between January 2013 and June 2014. On December 13, 2013 the capital city of Kenya Nairobi and its environments would migrate as part of the plan. For a long period of time, broadcasters had subjected citizens to poor services but this migration would bring a great change in the broadcasting world. According to Daniel, some TV brands such as star times had started giving positive actions towards the realization of digital migration (Digitalkenya, 2015).

The Chief Executive Officer DaarSat Communications, Raymond Dokpesi, reiterates that the owners of Ray Power on AIT, 100.5FM and DaarSat and other Nigerian media owners must join the unstoppable train of digitalization. He further say that a one can only remain competitive if he or she switches for analogue to digital broadcasting as that was the latest technology. The National Broadcasting Commission, NBC, organizes a conference to help in the reviewing of the National Broadcasting Code in 2012 and that is where he addresses the world. He says that Nigeria being a member of the International Telecommunications Union, ITU, must join the wagon and embrace digitalization. The country set up a steering committee to help in ensuring that strategies are put in place so that the country can benefit from the merits that come along with the unique digitalization (Faulkner, 1983).

The formed committee had the following reference set up to help in implementation process; To recommend a plan on digital broadcast transition that is terrestrial using practices that are best globally, recommend a framework that is appropriately regulated, recommend a Broadcasting Model nationally based and also to assess the effects of digitization on the customers, recommend a possible intervention by the government.

The committee was also tasked with the responsibility of determining quantum that would be expected from the digital dividend, evaluate the impact of digitization environmentally, and also to propose steps that should be taken, and above all give the government appropriate advice as far as digital transition is concerned. The Committee consisted of members who were either professionals in broadcasting or engineers and was chaired by Engineer Isaac Wakombo, a former Director of Engineering of the Nigerian Television Authority. The committee ensured that all ministries were represented through its members. The committee proposed that governments across Africa, Nigeria included should work with the various companies operating within the media arena by collaborating with the Federal ministry of Information and Communication to ensure successful transition (Oshodin, 2009).

Agencies were involved in this process directly. Two of them being: Nigerian Communications Commission and the National Broadcasting Commission. Take, for instance, Ibadan embraced online broadcasting as on www.radionigeria.org. Additionally, Radio Lagos/Eko FM embraced the same as on www.voiceofnigeria.org. Webcasting was embraced by Channels Television (www.channelstv.com) and Nigerian Television Authority (www.nta.org). This facilitated their reach and expanded their visibility. Likewise, with the introduction of satellite and cable pay Television Stations like the popular DSTV, StartTimes, MultiChoice, and HiTV just to mention a few, facilitated the digitisation dream (Ekeh, 2009).

Something of interest, Garba (2012) in his Media page-the Guardian newspaper- resealed a report that StartTimes as from the starting date pay as you watch TV station permitted businesspeople in Nigeria. Being steadfast, it has continued its dedication towards raising the awareness concerning digitalization. According to him, this was the first pay-TV to establish the DTT system. This system today has been boosted to be flexible to the latest technology, the DVB-T2, over Nigeria. This technology, gives subscribers autonomy to view up to 70+channels. This is meant and designed to organize subscribers for the digitalization era. Nonetheless, the resignation of the minster of Information gave it a big blow. This defines the characteristic nature of Nigeria bureaucracy. Another issue that affected negatively the smooth transition of digitalization drive was the split of Ministry of Information and Communication into two.

This resulted into the Ministry of Information headed by a new Minister, Labaran Maku, a Journalist and the Ministry of Communication led by Mrs Mobolaji. The whole process had to start a fresh and this interrupted the smooth migration. It led to a new date of 2015 of the commence of the work. The then Minister of information, posited that it will be possible to set the migration from analogue to digital, to a new date of January 1, 2015 at the African Broadcasters Forum in 2012. He postulated that this would give Government room for a flawless migration. To emphasize management weightiness on the issue, a White Paper on the Report of the Presidential Advisory Committee on Broadcast Digitalization was acknowledged Akingbulu (2010). The paper then canvassed for the division of the roles and obligations of the signal distributors and broadcast content providers.

Therefore, it means that there would be two licenses for broadcast from the onwards. These entails: Broadcasting signal distribution license and broadcasting content license. This work is in progress as obligated by the broadcast media. From the preceding, it is convenient to welcome the benefits of digitalization project especially towards 2015 (Dokpesi, 2009). In the expedition to meet up the deadline, that is, International Telecommunications Union's (ITU) June 2015, This is the deadline consented to switch to digital transmission, some policies were stipulated by the Government to facilitate easy migration. The policy emphasized that there was to be division of roles in the broadcast industry. The broadcaster was to be responsible for the contents of the broadcast. On the other hand a signal carrier will be accountable for the diffusion of the signals to the viewers. Accordingly, two operators so far, have received transmit signal distribution licenses. These include; the Pinnacle Communications Limited and Star Times Group. They worked together with the Nigeria Television Authority. It led to division of NTA into two ultimately making it the national digital signal carrier (Faulkner, 1983).

In its partnership with NTA and Chinese stakeholders, Star TV instigated a fresh pay TV service in Nigeria and it had over 30 channels. They intend to plan to deploy Star Times in Nigeria in a span of five years. It is prudent to note that StarTimes covers Port Harcourt Lagos and Abuja. The strategies laid by NTA are in the direction of expanding to several cities (Faulkner, 1983).

The Major setback of the broadcasting is categorical so far. They entail production of settop boxes that are to modify terrestrial signals and licensing of signal distributors. Te government had authorized and started the licensing signal distributors. Close to 80% of home based television is still on analog transmission the NBC is introducing the set-top boxes. This is a device that is portable and is meant to adjust terrestrial signals. In this case they are to be channeled on analogue televisions. This comprises quality sound and pictures giving doubts to discarding the old analogue TV (Hanson, 2005).The policy suggested that the set-top boxes would be manufactured in Nigeria to promote the local content.

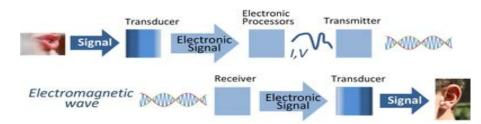
#### 2.1 Aspect of signal processing

Human race is immersed in a sea of signals. We cannot wish away the fact that all things under the sun receive signals frequently and are process them. Living organism relies on processing the signals effectively. It appears difficult to define signal precisely. Anything that carries information is referred to as a signal. In this context, some of the mathematical representations of the signals will be elucidated. This has been established to be crucial in making information processing systems. Signals is inclusive of and not limited smoke signals, chirping of birds, human voice, and gestures (sign language). Our body functions are influenced and regulated by chemical signals; the blind people use sense of touch (Hanson, 2005).

It is said that bees use their dancing pattern to communicate. There are some modern speed signals that are high and are voltage charger which are found in a telephone wire, transmitting antenna that emit electromagnetic field, optical fiber emitting light intensity that varies. This clearly shows that signals are found in different varieties and can be transmitted from on cvxz x1e place to another (Dominick, 2009).

According to this project, a signal is a complex function of a real variable that is valued. The signal is dimensional especially when the function concentrates on a single variable. There are several examples of signals daily annual rainfall at a place, maximum temperature among others. A signal is termed multidimensional if at all a signal's function depends on at least two variables. The physical world considered to be a four dimensional (three spatial and one temporal) (Dominick, 2009).

The term processing is considered as a means of operating on a signal to help in generating important information. For example, hearing is through ears and auditory path ways sends the signals to the brain to help extract information. Processing is then done by a system which in the example is biological in nature. It is important to note that electronic system can comprise of a signal processor which is electronic in nature, a computer program or even a mechanical system. Digital signal processing is done either by the help of a digital computer or digital hardware. (Dominick, 2009).

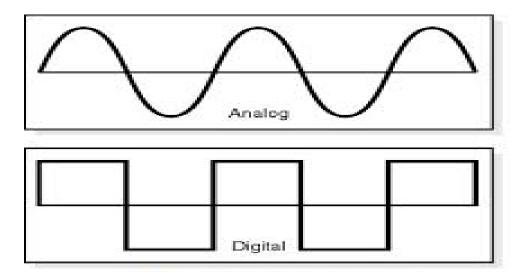


Graph 1: Signal Transmission Using Electronic Signals (Hanson, 2005).

Digital signal processing is done either by the help of a digital computer or digital hardware. The above diagram shows how signals are transmitted from the sender to the recipient. The signals are transformed into electronic signals for transmission by the Transducer and then the electronic processor converts transmits them to the transmitter which moves the electromagnetic waves to the receiver which transmits the electronic waves to the transducer that then converts the electronic signals back to the format that is understandable by the receiver (Hanson, 2005).

# 2.2 Analogue versus Digital Signal Processing

The signal processing operations involved in many applications like communication systems, control systems, instrumentation, biomedical signal processing etc can be implemented in two different ways, they are; analogue or continuous time method and digital or discrete time method.(Bunshak, 2006).



Graph 2 : Analogue and Digital signal. (Bunshak, 2006).

Above is an illustration of differences of analogue and digital signal. Analogue instruments usually have a scale which is cramped at lower end and give considerable observational errors. while digital instruments are free from observational errors like parallax and approximation errors.


Continue.....

Table 1: Differences between analogue and digital signal (bunshak, 2006).

	ANALOGUE	DIGITAL	
Signal	Analogue signal is a continuous	Digital signals are discrete time	
	signal which represents physical	signals generated by digital	
	measurements.	modulation.	
Continued Inclustreements:   Waves Denoted by sine waves		Denoted by square waves	
Representation	Uses continuous range of values to		
Representation			
	represent information	to represent information	
Example	Human voice in air, analogue	Computers, CDs, DVDs, and other	
	electronic devices.	digital electronic devices.	
Technology	Analogue technology records	Samples analogue waveforms into a	
	waveforms as they are.	limited set of numbers and records	
		them.	
Data	Subjected to deterioration by noise	Can be noise-immune without	
transmissions	during transmission and write/read	deterioration during transmission and	
	cycle.	write/read cycle.	
Response to Noise	More likely to get affected	Less affected since noise response are	
	reducing accuracy	analogue in nature	
Flexibility	Analogue hardware is not flexible.	Digital hardware is flexible in	
		implementation.	
Errors	Analogue instruments usually have	Digital instruments are free from	
	a scale which is cramped at lower	observational errors like parallax and	
	end and give considerable	approximation errors.	
	observational errors.		
Impedance	Low	High order of 100 mega ohms	
Cost	Low cost and portable	Cost is high and not easily portable	
Power	Analogue instrument draws large	Digital instrument draws only	
	power	negligible power	
Memory	Stored in the form of wave signal	Stored in the form of binary bit	

	ANALOGUE	DIGITAL
Bandwidth	Analogue signal processing can be	There is no guarantee that digital
	done in real time and consumes	signal processing can be done in real
	less bandwidth.	time and consumes more bandwidth
		to carry out the same information.
Applications	Thermometer	PCs, PDAs
Uses	Can be used in analogue devices	Best suited for Computing and digital
	only. Best suited for audio and	electronics.
	video transmission.	

There are some details that explain the differences and the similarities observed between analogue and digital signal. An analogue signal is one that is said to have a value that is specific at any given time hence making it a continuous signal. The simplest way to compare the concept of "digital and "analogue" is to compare how digital and analogue clocks display time (Graph 3). Let us use, for example, the two clocks displaying the time of 10:20. When a clock with hands (analogue) shows a time of 10:20, the hour hand is between 10 and 11, slightly closer to the 10. Without having to look too closely at the minute hand, one can readily estimate that the time is about 10:20. The digital clock, however, indicates the hour precisely as 10. Since the hour indication will remain the same until II o'clock, one must look at the minute display in order number two (Bunshak, 2006).



Graph 3: Comparing an Analogue Clock with a Digital Clock two.(Bunshak, 2006).

The simplest way to compare the concept of "digital and "analogue" is to compare how digital and analogue clocks display time. The example clearly clarifies that the analog clock indicates time as a continuous event, but the digital clock indicates time in discrete units, making the jump from integer to integer.

This does not imply that the digital clock is less precise than the analog clock, as the indicated values can be divided (quantized) into units that are infinitesimally small. For example, it is common for "professional" stop watches to indicate time in units as small as 1/1000th of a second. When information is thus indicated using discrete values, if we are talking about a binary numbering system, the only possible values are O and 1. In digital systems data is stored, transmitted, and reproduced using only a number set consisting of O and I. Data processing tasks are therefore simple, and the chances of errors are greatly reduced. Digital data systems can also easily be made compatible with digital computers that also operate on the same numerical principles. The use of computers greatly simplifies editing and data manipulation tasks (Cain, 2013).

#### 2.3 Properties of Digital vs Analog Signals

It is very easy to distinguish digital information from analog communications considering certain properties. The properties in question include: Synchronization; which digital communication uses specific synchronization sequences for determining synchronization. Language; it indicates a language that is embraced by both the receiver and sender and all symbols are specified, errors; For the analogue communication, disturbance leads to errors that are actual and intended while for the digital communication, the disturbance cannot result into errors that ensure communication that is error free. Errors should be in a position to insert, substitute or even delete symbols that are expressed and finally Copying; analogue communication duplicates are quality astute not in the same class as their firsts while because of mistake free digital communication, duplicates can be made uncertainly. (Cain, 2013).

Numerous gadgets accompany manufactured in interpretation offices from analogue to digital. Mouthpieces and speaker are flawless cases of analogue gadgets. The distinctions in utilization in equipment include: Analog technology; which is less expensive yet there is a constraint of size of information that can be transmitted at a given time. The next is digital technology that has changed the path of the vast majority of the hardware work. Information is changed over into parallel code and afterward reassembled once more into unique structure at gathering point. Since these can be effortlessly controlled, it offers a more extensive scope of alternatives. Digital hardware is more costly than analogue equipment (Uzor, 2008).

# 2.4 Comparison of Analogue vs Digital Quality

Digital devices decipher and reassemble information and in the process are more inclined to loss of value when contrasted with analogue gadgets. PC progression has empowered utilization of blunder recognition and mistake revision strategies to expel unsettling influences misleadingly from digital signals and enhance quality. (Uzor, 2008).

### 2.5 Differences in Applications

Digital technology has been most effective in mobile phone industry. Analogue telephones have ended up excess despite the fact that sound clarity and quality was great.

Analogue technology involves characteristic signs like human discourse. With digital technology, this human discourse can be spared and put away in a PC. Along these lines digital technology opens up the skyline for interminable conceivable employments (Hanson, 2005).

#### 2.6 Characteristics of Digital Broadcasting

It is the transmission of content, pictures, or sound through digital instead of simple signs. Digital TV can give numerous to-one, numerous to-numerous and coordinated correspondences. Expected uses incorporate video on interest, intuitive television, over the air Web access, and HDTV. Digital television will permit viewers to associate with amusement appears, make inquiries amid cooking appears, or ring buy data in regards to included items. Not at all like analogue recipients can digital beneficiaries be in movement, for example, in an auto or plane (Hanson, 2005).

#### 2.7 Satellite Digital Broadcasting

Satellite digital television utilizes the satellite to transmit signals from the sender to the collector by interfacing with the different gadgets including administration supplier applications and the different end client applications including cell telephones.Digital TV has gigantic advantages it can render to both the gathering of people and telecasters. These advantages could be toward project content, media joining, quality signs and different channels. In any case, presents that the PAC "thought and decided the advantages of digitization". Diverse parts of the general public might advantage in distinctive ways. The following are the benefits of digitization.(Udeorah, 2009).

National interest is another gain of gain of digital broadcast in the sense that, When the move is completely finished, the range will be arranged for. In this manner, the range can be connected to different administrations. This is in accordance with Mishkind (2009) accommodation that American Congress had a "craving to produce more cash by unloading range space." The suggestion is that "a gigantic range will be accessible for radio and TV channels in Nigeria" (Ocholi, 2009).

This is on the grounds that, advanced transmission upgrades "restricted range use" (Uzor, 2008). Notwithstanding, Baran (2010) contends that "if telecasters pick to commit their whole range space, as innovatively required, to the transmission of top notch pictures, they will lose group of onlookers offer to link, the web and DBS, all of which offer numerous stations of programming and information." In the light of the advantages with respect to national interest, Ekeh (2009) takes note of that "Nigeria is in front of most African nations in the walk towards 2012 switchover date and in the condition of the business." (Uzor, 2008)

Another gain of digital broadcast is Viewers' Advantage; Digital TV will bear the cost of the viewers "additionally programming decision emerging from productive range use" (Udeorah). Advanced television "assumes an essential part in data scattering because of its high receptivity, boundless scope and effectiveness" (Bunshak, 2006). The viewers are going to get clearer pictures in light of the fact that advanced TV "guarantees TV pictures that are as clear and fresh as a Cineplex highlight" (Rodman, 2006). There will be ideal

usage in light of the fact that the viewers will have the capacity to get various channels from one station. The assortment will, in this manner, upgrade the delight proficiency of television. All the more along these lines, digital TV improves media meeting which bears the group of onlookers to utilize television in conjunction with phone, PC and other data and correspondence advances. (Bunshak, 2006).

The third advantage of digital broadcast is the broadcasters' Advantage; this is when supporters are going to appreciate a period of expense adequacy with digital TV. This is on account of; a station can convey up to four channels on the same recurrence. Additionally advanced system creations are adaptable and quicker than the simple. Once more, stations may by and large depend on syndicated programs in light of the fact that the digitalization procedure supports break even with circumstances that outcome in sound rivalry. Hence, this will "depict substance, multiplexing and transmission" (Uzor, 2008). Be that as it may, the measure of cash spent on pay rates and upkeep and foundation will decrease in light of the fact that digital innovation does not run with massive hardware. What's more, few individuals are required for the control of such hardware. "In the expert control where we used to have around 12 individuals working, its stand out individual doing that now." (Uzor, 2008).

Content Suppliers' advantages is another gain of digital broadcast. The substance suppliers don't just have expanded street for "real abuse of works and boulevard for airing projects, however expanded interest for all sorts of projects to fill the extra programming requests in the expanded accessible channels" (Udeorah, 2009). As the current telecast stations begin expanding the quantity of stations coming about because of the digitization prepare, the interest for project will increment (Donders and Pauwels, 2008). Subsequently, the substance suppliers will be all around occupied with the offer to fulfill the various stations that will be longing for projects. This will make rivalry which will result to quality substance procurement. Toward the end, the substance suppliers will expand benefit. (Udeorah, 2009).

Finally, the other hobbies ; In considering every one of the additions of digital television as highlighted above, one ought not dismiss different advantages as they identify with the media and the general public. In this astute, the media joining will make a decent road for sponsors. Numerous channels will be accessible for them to showcase their items and have more extensive range to buyers. This is in accordance with Ekeh (2009) who clarifies how the movement of TV from the convention sets to cell phones would make more open doors for publicizing where more clients and planned would be come to. Notwithstanding this, advanced television will improve the full spread of nearby substance being accentuated by NBC. Additionally, the commotion for group television will have decreased mishaps on the grounds that with the various station approaches, a percentage of the stations of a station could be group arranged. Truth be told, the advantages of digitization are not restricted to the ones exhibited here; they are various (Cain, 2013).

#### 2.8 The Challenges of Digitization in Nigeria

In spite of the advantages connected with digital TV, there are a few variables those stance difficulties to the procedure. The time has come to take a gander at the boss difficulties that shape the essence of this talk. One of the challenges is deadline; The principle test, as indicated by Ekeh (2009), of digital television lies with the real movement from analogue to advanced. Albeit, different difficulties lay on this one, the issue of meeting the set 2012 due date is something to stress over. This position is reliant on the way that the politicomonetary circumstances in Nigeria tend to tilt to a level the nationals are not certain about a portion of the arrangements. There are no accessible stringent measures put set up to ensure all telecast stations go along (Ibulubo 2008). Considering the moderate way to deal with issues and tasks in Nigeria like reinvigorating the force division, infrastructural advancement, offering political arrangements, turning around the cerebrum channel disorder, and so forth; one would ask why the nation picked a date, three years sooner than the ITU's imprint. It is on record that NigComSat-1, the Nigeria Correspondence Satellite, dispatched into space in May 2007 was closed down in 2008. (Ibulubo, 2008).

Secondly, Technical and Financial Challenges; The switchover from analogue to digital TV requires enormous speculation on the gear and contraptions. To get this, there must be back. The specialized and budgetary issues are two-crease: The contribution of the supporter and the suggestion for the group of onlookers. The telecasters need to get new digital hardware going from creation gear to transmission hardware. In this vein, telecast associations like Nigerian TV Power, NTA, and Government Radio Organization of Nigeria, FRCN, will be hit seriously. The innovative cum infrastructural test showed in USA where "under 15% of the stations closed down at the June 12, 2009 due date" Moreover, the masses will be truly influenced. (Mishkind, 2009).

The telecast group of onlookers without digital agreeable sets will need to procure them. Considering the low financial standard of most Nigerians; it will be a massive assignment for all the group of onlookers to consent to the due date. Take for occurrence, in 2005, "HDTV sets begin at \$1,000 and go as high as \$16,000" (Hanson, 2005). It is genuine the costs will run down with time. In any case, the inquiry is: How soon will that be? Notwithstanding when Set Top Boxes (STBs) will be utilized, they must be obtained first. STBs are utilized to interface sets that are not consistent to digital signals. It is on this note the budgetary and specialized components are viewed as large difficulties to the digitization process (Mishkind, 2009).

A worrisome challenge which needs to be looked upon is Manpower; As the unpredictable and delicate gear is coming in, there is requirement for coordinating labour. The undertaking of preparing and retraining staff to fit into the digital procedure represents a test to the race. Then again, the procedure will build the quantity of stations. In this way, the current show staff that might likely fit in may not be sufficient to fill the spaces and in that capacity, represent a starting test. Be that as it may, a percentage of the current work force may be antagonistically influenced as well. The individuals who will most likely be unable to comprehend the adaptability and, or, adapt to the delicacy of the new innovation may be tossed to the work market. That will in the end add to the weight of unemployment that has bothered the country as of late (Mishkind, 2009).

Power Supply is also another challenge of digitalization in Nigeria; The force area in the nation is not a big deal. The nation has spent tremendous aggregates of cash, however not accountably, to restore the force supply without any result. Thus, the sound of generators at each edge of a Nigerian road calls for alert. Be that as it may, the general population need to utilize these generators to in any event, "live". Likewise, every one of the organizations in the nation – petrol stations, telecom, banks, producers, telecast associations, and so on – depend on standby generators to bear on their organizations (Nigeria Community Radio, 2015). Over the long haul, it sways on the expense of generation or administration rendering expenses. The charges are later exchanged to the shoppers. It is able to point here, that the epileptic power supply and the constant reliance on generators posture enormous difficulties to the digitization process. It would make high cost of system creation and presentation (Mishkind, 2009).

Knowledge gap is another challenge, however not effortlessly saw, is the issue of attention to the gathering of people, government authorities and sundry, of the digitization process. Nigeria has a substantial fragment of unskilled populace. A large portion of this populace stays in the rustic territories (Nigeria Community Radio, 2015). They don't promptly get data concerning the procedure. Likewise in the administration workplaces, the mindfulness is not yet there. These situations make a crevice between those that know about the procedure and those that are definitely not. In this savvy, the digitization procedure is confronted with the test of being drawn in reverse by individuals who don't comprehend the issues and different intricacies of the system. (Nigeria Community Radio, 2015).

Though the difficulties of the digitization process in Nigeria are not constrained to the ones examined above, it is relevant to profer some therapeutic measures to overcome them, or even forestall other clandestine ones. Firstly, there ought to be a structure that would separate telecast content suppliers from the substance distributers. To do this, another authorizing structure that will be of two administrations one each for the suppliers and the distributers is prompted. At the point when this is done, it will prompt effective digital TV even with aggressiveness. Furthermore, sharpening of government strategy producers, partners and authorities will contribute emphatically to the procedure. The group of onlookers likewise needs mindfulness battles to decrease the boundlessness of data with respect to digitization. The administration ought to proclaim laws that will improve conveyance (like commanding the collection of the digital gear in Nigeria to bring the vicinity of the producers) for moderateness (Nigeria Community Radio, 2015.)

In favor of the customers, government ought to sponsor the expense of obtaining new sets or the Set Top Boxes to make more noteworthy availability. The position of Ibulubo (2008) authenticates the above entries that the execution of digital television would be examined by the partners to guarantee that the best system and the best approaches are embraced which would control the usage. (Ibulubo, 2008.)

#### **3** RESEARCH METHODOLOGY

A research methodology is a precise programming methodology of all around characterized system that ought to be followed in doing a careful exploration venture. A sufficient suitable system would guarantee an extremely definite examination work and guarantee that a higher level of precision and proficiency is embraced. The exploration viewpoint utilized guarantees that an intensive investigation of the present system is viably did, in this manner offering the venture some assistance with researching group to totally comprehend the business as usual of the present existing framework in order to know the new framework ought to be organized and the functionalities required in it to address the apparently, existing issues found (Watkins, 2009).

This knows whether there ought to be an aggregate redesigning of the current framework or if just changes ought to be made. Subsequently, after properly considering the above reasons, the organized Investigation and Outline Approach (SSADM) is received. Because of this, there is significance of doing a careful, satisfactory and totally thorough assessment of the current framework with a perspective top recognizing its qualities and shortcoming (Watkins, 2009).

This paper embraces archives survey strategy or optional information, for example, books, Data and Correspondence Innovation related organizations sites in Nigeria and abroad. This takes into account gathering pertinent data on the topic in view of the current writing. The sources of information/data for this undertaking work were gotten through a few boulevards, among which incorporates: Internet; In this system, data is being extricated from surfing distinctive sites on the web to get articles or diaries or course books distributed by diverse writers, bunches, associations and so forth on the topic. Secondly, observation; In this system for information gathering, points of interest of how flag preparing is completed is watched and examined in the NTA station. (Donders and Pauwels, 2008) finally, is the Interview; which is a technique for getting data by showdown. It is a procedure whereby a questioner (investigator) needs to go to the unit to ask and get complete Data from staff. This is finished by asking/talking with the staff on how the whole process is did (Watkins, 2009).

### 3.1 System Analysis

System analysis is a critical period of any system advancement process. The system is examined to the moment subtle elements and broke down. The system investigator assumes the part of a questioner and stays somewhere down into the working of the present system. In examination, an itemized investigation of these operations performed by a system and their connections inside and outside the system is finished. A key inquiry considered here is, "the thing that must be done to tackle the issue?" The system is seen all in all and the inputs to the system are recognized. When examination is finished the investigator has a firm comprehension of what could possibly be done. The venture for the most part means to add to an application for the Police Division to handle their wrongdoing examination process in a simple way. Frequently individuals are hesitant to go to Police headquarters to report wrongdoings. This task makes reporting of violations simpler (Oshodin, 2009).

#### 3.1.1 Analysis of the Existing System

The current system (analogue) is the first technique for TV. It transmits the sound and photo of a show through a consistent sign that changes and varies relying upon distinctive components. Stations telecast these transmissions over wireless transmissions like radio shows, however radio just transmits sound (Minshkind, 2009).

Video transmit in AM, and sound transmits in FM, yet the wireless transmissions don't generally recreate the first programming. They encounter impedance relying upon the separation and area of the TV that gets the sign. This results in a low-quality picture that is grainy and sound that decays because of clamor and the decreased reaction of recurrence (Watkins, 2009).

It transmits sound and video signals over the wireless transmissions, pretty much as radio telecasts send just sound. Every station utilizes a solitary recurrence over which it shows analogue TV signals. You know these frequencies as channels. At the point when these telecasts experience impedance with their frequencies, what you get is a station with uproarious static and irritating "snow" disturbing the system you are endeavoring to see. Likewise, on the grounds that analogue television TV signs differ and vacillate contingent upon a few components, you may encounter instable shading, shine and sound quality (Udeorah, 2008).

### 3.1.2 Proposed System

Digital television TV utilizes "parcels" of compacted information to transmit TV programs. The sound and video parts of a system are bundled together into these parcels of information and show to your digital television (or analogue TV with a converter, link, or satellite box). The code used to transmit sound, picture and even content, (for example, Shut Subtitling) in digital television TV is fundamentally the same to the way pictures and sounds are transmitted to your PC by means of the Web. Digital TV is not subject to the same sort of impedance frequently experienced by analogue television TV. This

implies you will appreciate a reliably clear, splendid picture, top notch sound and no static or snow (Donders and Pauwels, 2008).

Digital TV is not impeccable, however. In the event that your gathering for a sure channel is poor, you won't get a low quality picture or sound. You won't get anything by any stretch of the imagination. As a result of the way in which digital television TV works, you will get awesome gathering or no gathering - there is no center ground. If you have the right hardware and make legitimate conformities, however, you can hope to appreciate extraordinary gathering most of the time. Perused How to Enhance Digital television Gathering for tips on getting the best gathering. Another advantage of digital television TV is that TV channels can transmit more information utilizing the same "transmission capacity" they were utilizing to telecast analogue TV. This implies they can supply more elements for you, the buyer; for example, encompass sound or superior quality programming utilizing the same measure of space it took before to telecast essential sound and video (Udeorah, 2008).

# 3.1.3 Advantages of the Proposed System

The primary point of interest of digital signals over analogue signals is that the exact signal level of the digital signal is not basic. This implies digital signals are genuinely invulnerable to the blemishes of genuine electronic systems which tend to ruin analogue signals. Accordingly, digital Album's are a great deal more vigorous than analogue LP's (Minshkind, 2009).

Codes are frequently utilized as a part of the transmission of data. These codes can be utilized either as a method for keeping the data mystery or as a method for breaking the data into pieces that are reasonable by the innovation used to transmit the code, e.g. The letters and numbers to be sent by a Morse code are coded into specks and dashes (Donders and Pauwels, 2008).

Digital signs can pass on data with more prominent commotion invulnerability, on the grounds that every data part (byte and so forth) is dictated by the vicinity or nonappearance of an information bit (0 or one). Analogue signals differ persistently and their worth is influenced by all levels of clamor. Digital signs can be prepared by digital circuit segments, which are shabby and effectively delivered in numerous segments on a solitary chip. Once more, commotion spread through the demodulation system is minimized with digital procedures. Digital signs don't get defiled by commotion and so on. You are sending a progression of numbers that speak to the sign of interest (i.e. sound, video and so on.) Digital flags regularly utilize less transmission capacity. This is simply one more approach to say you can pack more data (sound, video) into the same space. Digital can be encoded so that just the planned collector can unravel it like pay per view video, secure phone and so forth. (Rodman, 2006.)

#### **3.2 Feasibility Study**

A possibility study is a test of system proposition as indicated by its workability, effect of the association, capacity to address client issues and viable utilization of assets. The target of plausibility study is not to tackle the issue, but rather to obtain a feeling of its degree. Amid the study, the issue definition is solidified and parts of the issue to be incorporated into the system are resolved, thus expenses and advantages are assessed with more prominent point of interest at this stage. The aftereffect of the attainability study is a system formal proposition. This is basically a type of reporting or specifying the nature and extent of proposed arrangements. The proposition compresses what is known and what will be finished. (Minshkind, 2009).

#### 3.2.1 Behavioral achievability Economic Feasibility

Monetary investigation is the most oftentimes utilized technique for contrasting the expense and the advantage or salary that is normal from created system. In the current system, numerous individuals are included in the process however in the proposed system, number of persons included be lessened radically. So the proposed system is monetary. In the current system, stockpiling of every one of these records ought to be orchestrated and security ought to be accommodated the records. In the proposed system, separate security course of action is not required following the product gives security and support is basically and barely needs maybe a couple persons to work the system (Oshodin, 2009).

#### **3.2.2 Technical Feasibility**

The feasibility center on the current PC system (software, hardware) and to what broaden it can bolster the proposed expansion. In the proposed system, information can be effectively put away and oversaw in database administration system programming. The outcomes for different questions can be created effectively. In this way, the system is in fact feasible (Donders and Pauwels, 2008).

# 3.2.3 Behavioral Feasibility

Individuals are characteristically impervious to change and PC has known not change. An appraisal ought to be made of how solid a response the client staff is liable to have towards the improvements of electronic framework.

In the current framework more labor is required and time component is all the more however in the proposed framework, labor and time elements are diminished. In this way, the remaining numbers are locked in with some other critical works (Donders and Pauwels, 2008).

### **4** IMPLEMENTATION AND EVALUATION

There is a need to implement and evaluate the switch from analogue to digital. The transition from analogue to digital broadcasting presents intself with several public opportunities and challenges in equal measure. Its implementation require devices and well stipulated programmes that are in light with the entire framework. All stakeholders are required for effective implementation and evaluation for this transition process. (Rodman, 2006.)

#### 4.1 Broadcast Systems

The move from analogue to digital TV includes various progressions to the transmission flags; these signs are routinely transmitted through special hardware. As delineated in Fig. 4.1, the TV framework comprises primarily of three significant components: creation hardware, transmission gear, and gathering gear. But that the modulators and demodulators work on several standards, this essential structure applies to both simple and computerized television system (Rodman, 2006).

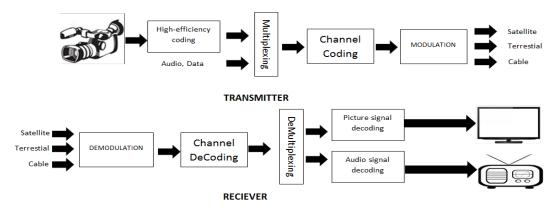


Graph 4: The Broadcast System

An illustrations of the broadcast system is depicted above. (Rodman, 2006.)

The various components of the broadcasting system are Production Equipment; It consists of the devices and facilities required to produce the programming, and include the studio, video tape recorders (VTR), the films and tapes needed for recording, storage, and playback and the portable production equipment used for on-the-scene reporting. Secondly is the Transmission Equipment; It functions to modulate the signals produced by the production equipment and then transmit the resulting signal from the facility's antenna. In a terrestrial broadcast, the transmitter antenna's height, transmission power and broadcast frequency are determined by regulation. Some instances where signal reception is poor like on isolated islands and in mountainous areas, television broadcast is provided through remote satellite stations (repeaters or translators). The signal from the main station is fed to the satellite station either through a microwave link, communications satellite link or a direct signal may be utilized. (Watkins, 2009).

Communications satellite signals broadcast to individual households are transmitted over frequencies established by international law, and transmission power depends on the receiving equipment (120 W with BS-3). For CATV broadcasts, a cable network from the station to subscriber households replaces the antenna system. Finally, the reception Equipment; it includes the antenna that picks up the broadcast signal, the demodulator that restores the modulated signal, and television. (Watkins, 2009.)



Graph 5: Signal flow in a digital broadcasting system. (Rodman, 2006.)

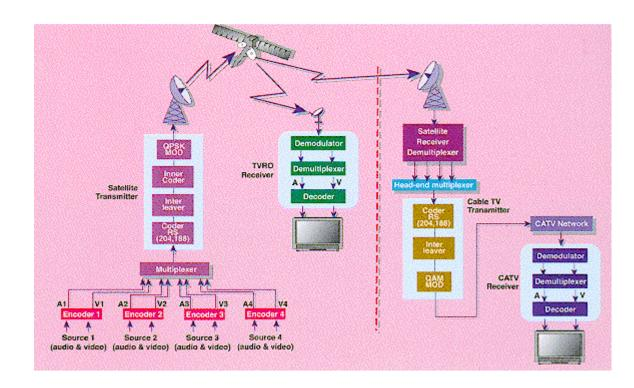
The signal from the main station is fed to the satellite station either through a microwave link, communications satellite link or a direct signal may be utilized. The signal flow in a digital broadcasting system is illustrated in graph. 4.2. At the receiver end, this operation is reversed, with the signal going through digital demodulation, error correction, demultiplexing, and decoding to restore the original video and audio signals. Encoding and Multiplexing procedures are the same for all transmission modes (ground-wave terrestrial, satellite, and cable TV). Digital modulation systems, on the other hand, are designed specifically for a particular mode of transmission, and systems that best suit the application in which they are used (Rodman, 2006).

# 4.2 Broadcast Transmission Standards

Principles in digital video broadcasting is seen in the in the perspective of the dissemination media for each step of the broadcast process. Dominance is given to the former. The first standard is Satellite; Satellite television broadcasting uses satellite that is in orbit above the earth. The broadcasting signals are sent to the satellite. The viewers receive the signal through satellite dish. A single satellite usually covers a large area. A system of moving pictures is designed with audio that accompanies it. Satellite signals are prone to weakening and degradation. This is due to a long course of the same signals to the receivers. In return, this reduces the carrier-to-noise ratio (Minshkind, 2009.)

It illustrates the choice of Quadrature Phase Shift Keying. The correction of the error is established by joining convolutional forward error correction (FEC) for inner coding plus Reed-Solomon. These codes allow outer coding to facilitate the moderation among power efficiency and spectrum utilization . The DVB-S2 standard specifies 8PSK, 16APSK and 32APSK modulation schemes in addition to the QPSK in the initial levels. A combination of Bose-Chaudhuri-Hocquenghem(BCH) for coding external coding, Low Thickness Equality Check(LDPC) for inward coding and bit interleaving gives vigorous forward blunder coding suitable for the commotion inclined satellite station. Moreover, a retrogressive similarity highlight of DVB-S2 takes into account the convenience of

effectively existing DVB-S gear while its non-in reverse similarity mode guarantees full usage of the digital "dividend" gave by its deployment (Rodman, 2006).

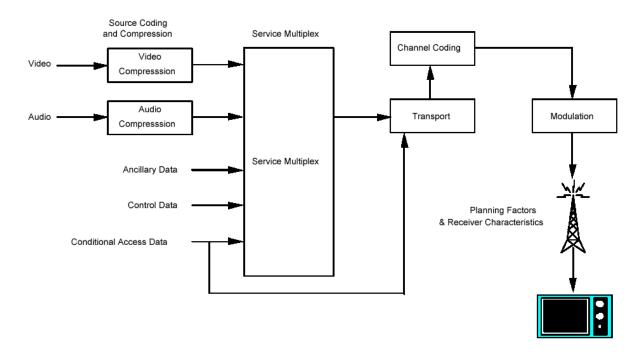


Graph 6: Satellite Broadcast System(Rodman, 2006). This is an illustrations of the vast broadcasts system.

Secondly is the Cable Standard:; Like the satellite standard, presently there are two eras of the cable standard. Created in 1994, the DVB-C (DVB-over link standard) is based upon the Quadrature Plentifulness Tweak (QAM) obliging 16 to 256-QAM groups of stars with a move off component of 0.15. The link medium is moderately less uproarious since it is protected thus mistake assurance is based upon an abbreviated Reed-Solomon (RS) Code while convolutional interleaving guarantees insurance of the blunder secured parcels against burst blunders. With the change in coding procedures, the particulars for digital television over link was extended to take into consideration higher request regulation in DVB-C2, versatile info designs that added to the MPEG transports strea of

DVB-C. There is a parallel between the configuration for error assurance in DVB-C2 and DVB-S2; both use FEC encoding which utilizes BCH external coding, LDPC inward coding and bit interleaving that considers link retransmission of got satellite signs. (Oshodin, 2009.)

Finally is the Terrestrial Standard; The Terrestrial Standard applies a network that transmits the towers to disseminate the signal. Each transmission tower has a particular area of coverage used to provide television signals across the country. The mainstay of local broadcast has been terrestrial broadcasting specifically in the analogue mode. This normally suffers less attenuation as compared to the satellite broadcasting. It is however, with a channel that is not as safe as the cabled channel and it is prone to hacking. Digital migration will just affect TV users who receive their services through terrestrial transmission. In the grace period before the switch off, the signals will be transmitted simultaneously. The whole process is termed as "dual illumination". To continue getting the digital broadcasting during that period, the viewers must buy "set-to-boxes" which converts the analogue signals to digital signals. It is notable that Terrestrial broadcasting holds attraction in the analogue mode (Donders and Pauwels, 2008).



Graph 7: Digital terrestrial television broadcast model (Anaeto, Onabajo and Osifeso, 2012).

This model depicts Terrestrial Standard. It applies a network that transmits the towers to disseminate the signal. A basic block diagram representation of the system is shown in Graph 4.3. According to this model, the digital television system can be seen to consist of three subsystems. Source coding and compression, Service multiplex and transport and RF/transmission. Source coding and compression entails data compression. It is suitable for presentation to the video and ancillary digital data streams. Ancillary data contains control conditional access, control data and data connected with the package audio and video facilities like the closed captioning. The latter can also be used to denote to independent program services. The coder serves a purpose to reduce the number of bits required to show the video and audio data. The MPEG-2 video stream syntax is used by a system with digital television. This is used for encdoging of Digital Audio Compression and video. Service multiplex and transport entails the technique of isolating the digital data torrent into "packs" of data. (Anaeto, Onabajo and Osifeso, 2012).

The means of uniquely identifying each pack or packet type, and the appropriate methods of multiplexing video data stream packets. To create the transport techniquein digital media. The major consideration was shifted to satelite distribution, cable distribution, recording media, and computer interfaces. The digital TV framework utilizes the MPEG-2 transport stream syntax structure for the packetization and multiplexing of sound, video, and data signals for digital TV frameworks . The MPEG-2 transport stream syntax structure was created for applications where channel bandwidth transfer capacity or recording media limit is restricted and the prerequisite for a proficient transport instrument is principal. It was composed likewise to encourage interoperability with the ATM transport system (Anaeto, Onabajo and Osifeso, 2012).

"RF/transmission" alludes to channel coding and regulation. The channel coder takes the information bit stream and includes extra data that can be utilized by the recipient to reproduce the information from the got signal which, because of transmission debilitations, may not precisely represent to the transmitted sign. The balance (or physical layer) utilize the advanced information stream data to regulate the transmitted sign. The

regulation subsystem offers two modes: a terrestrial broadcast mode (8-VSB), and a high information rate mode (16-VSB). (Minshkind, 2009)

There are two subsystems inside of the system where an arrangement of frequencies are connected, the source coding subsystem and the channel coding (RF/transmission) subsystem. Those necessities are point by point in their particular Parts. The source coding clock and the Graph clock are not required to be recurrence bolted to one another, and in numerous executions will work nonconcurrently. In such frameworks, the recurrence float can require the periodic insertion or erasure of an invalid parcel from inside of the transport stream, in this way obliging the frequency disparity (Faulkner, 1983).

## **4.3 Compression Standards**

Digital video is being received in an expanding scope of utilizations including video telephony, security/observation, DVD, computerized TV, Web video gushing, computerized video camcorders, cell media, and individual video recorders. Video compressing is a crucial enabler for these applications and an expanding number of video codec (compressor/decompression) industry principles and proprietary algorithm are accessible to make it viable to store and transmit video in advanced structure (Faulkner, 1983). Compressor guidelines are developing to make utilization of advances in algorithms and exploit proceeded with expansions in accessible preparing torque in ease incorporated circuits, for example, computerized media processors. Contrasts exist in the pressure guidelines and inside of usage of models in view of advancements for the essential prerequisites of the objective application (Minshkind, 2009).

# 4.3.1 The Video Compression Challenge

A noteworthy test for digital video is that crude or uncompressed video requires loads of information to be put away or transmitted. For instance, standard definition NTSC video is ordinarily digitized at 720x480 utilizing 4:2:2 YCrCb at 30 edges/second. This requires an information rate of more than 165 MBs/sec. To store one hour and a half video requires more than 110 GBs or around 140x the stockpiling capacity of a CDROM. Indeed, even lower determination video, for example, CIF (352x288 4:2:0 at 30 edges/second) which is regularly utilized as a part of video spilling applications requires more than 36.5 MBs/s – significantly more than can be supported on even broadband systems, for example, ADSL. Along these lines, it is clear that pressure is expected to store or transmit advanced video (Donders and Pauwels, 2008).

The objective for picture and video compression is to represent (or encode) a digital picture or succession of pictures on account of video utilizing as couple of bits as would be prudent while keeping up its visual appearance. The techniques that have developed depend on numerical methods however require making unobtrusive trade-off (Oshodin, 2009).

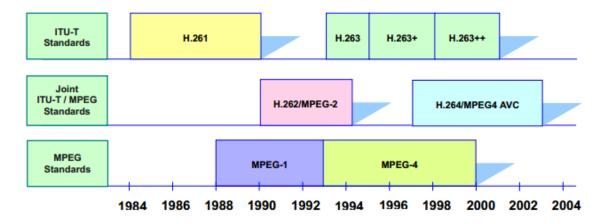
# 4.3.2 Compression Trade-offs

There are numerous components to consider in selecting the compression engine to use in a digital video system. The primary thing to consider is the picture quality for the application and the organization of both the source substance and target show. Parameters incorporate the fancied determination, shading profundity, the quantity of edges every second, and whether the substance and/or showcase are dynamic or entwined. Compression regularly includes trade-offs between the picture quality necessities and different needs of the application. For instance, what is the greatest piece rate as far as bits every second? What amount of capacity limit is accessible and what is the recording length of time? For two-way video correspondence, what is the inertness resistance or passable end-to-end framework delay? The different compression guidelines handle this trade-offs including the picture determination and target bit rate distinctively relying upon the essential target application (Donders and Pauwels, 2008.)

### 4.3.3 Standards Bodies

There have been two essential standards associations driving the meaning of picture and video compression standards. The International Telecommunications Union (ITU) is centered around telecom applications and has made the H.26x gauges for video telephony. The Internal Standards Organization (ISO) is more centered on customer applications and has characterized the JPEG guidelines for still picture compression and MPEG models for compacting moving pictures (Minshkind, 2009).

The two groups regularly make somewhat diverse exchange- offs taking into account their essential target applications. On events the two gatherings have cooperated, for example, late work by the JVT (or Joint Video Group) on a typical standard alluded to as both H.264 and MPEG-4 AVC. While all video benchmarks were focused for a couple of particular applications, they are frequently used for the advantage of different sorts of uses when they are appropriate Models have been basic for the widespread reception of compressor technology. The ITU and ISO have been instrumental in making compression guidelines the commercial center can use to accomplish interoperability. These groups additionally keep on advancing pressure procedures and characterize new standard that convey higher compression and enable new market opportunities (Oshodin, 2009).



Graph 8: Progression of the ITU-T Recommendations and MPEG standards. (Oshodin, 2009).

The Internal Standards Organization (ISO) is more centered on customer applications and has characterized the JPEG guidelines for still picture compression and MPEG models for compacting moving pictures.Notwithstanding industry models from the ITU and ISO, a few prevalent proprietary arrangements have developed especially for Web streaming media applications. These incorporate Real Networks Real Video (RV10) Microsoft Windows Media Video 9 Arrangement, ON2 VP6, and Nancy among others. On account of the introduced base of substance in these organizations, they can get to be accepted measures. The quantity of measures and true standards is quickly expanding making an expanding requirement for adaptable solutions for encoding and decoding. We'll venture through a portion of the business standard organizations in somewhat more detail in the following few segments concentrating on the MPEG standards (Faulkner and Oshodin 1983).

# 4.3.4 MPEG

The MPEG standards comprise of distinctive Parts. Every part covers a sure part of the entire detail. The standard likewise indicates Profiles and Levels. Profiles are proposed to characterize an arrangement of instruments that are accessible, and Levels characterize the scope of suitable qualities for the properties connected with them. A portion of the affirmed MPEG standards were reconsidered by later corrections and/or new versions. MPEG has institutionalized the accompanying compression designs and ancillary standards. MPEG-1 (1993); Coding of moving pictures and related sound for digital stockpiling media at up to around 1.5 Mbit/s (ISO/IEC 11172). The principal MPEG compression standard for sound and video. It is usually restricted to around 1.5 Mbit/s despite the fact that the detail is able to do much higher piece rates. It was essentially intended to permit moving pictures and sound to be encoded into the bitrate of a Reduced Plate. It is utilized on Video Disc and can be utilized for low-quality video on DVD Video. (Faulkner, 1983.)

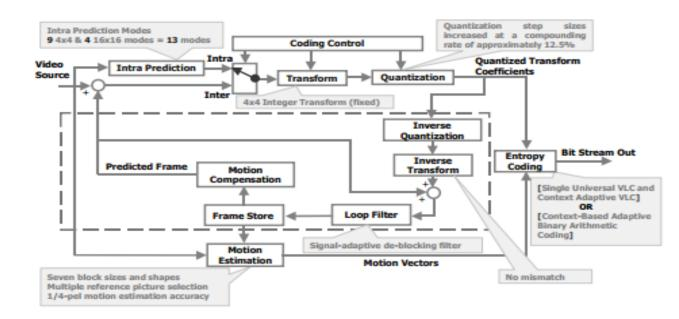
It was utilized as a part of digital satellite/digital television administrations before MPEG-2 got to be broad. To meet the low piece necessity, MPEG-1 down specimens the pictures, and additionally uses picture rates of just 24–30 Hz, bringing about a moderate quality. It incorporates the well-known MPEG-1 Sound Layer III (MP3) sound compression design. Secondly, MPEG-2 (1995); Generic coding of moving pictures and related audio data (ISO/IEC 13818). Transport, video and sound standards for broadcast quality TV. MPEG-2 standard was significantly more extensive in degree and of more extensive request – supporting entwining and superior quality. MPEG-2 is viewed as critical in light of the fact that it has been picked as the pressure plan for over-the-air advanced TV ATSC, DVB and ISDB, computerized satellite television administrations like Dish System, computerized digital TV signs, SVCD and DVD Video. (Faulkner, 1983.)

The next is MPEG-3; it managed standardizing adaptable and multi-resolution compression and was proposed for HDTV pressure yet was observed to be excess and was converged with MPEG-2; subsequently there is no MPEG-3 standard. MPEG-3 is not to be mistaken for MP3, which is MPEG-1 or MPEG-2 Sound Layer III. Finally is the MPEG-4 (1998); it is a Coding of varying audio-visual media objects. (ISO/IEC 14496) MPEG-4 uses further coding devices with extra unpredictability to accomplish higher compression elements than MPEG-2. Notwithstanding more effective coding of video, MPEG-4 draws nearer to PC illustrations applications. In more complex profiles, the MPEG-4 decoder successfully turns into a rendering processor and the compacted bit stream depicts three-dimensional shapes and surface composition. MPEG-4 bolsters Licensed innovation Administration and Insurance (IPMP), which gives the office to utilize exclusive advances to oversee and ensure substance like digital rights administration. (Minshkind, 2009).

It likewise bolsters MPEG-J, a completely automatic answer for making of custom intuitive interactive media applications (Java application environment with a Java Programming interface) and numerous different elements. A few new higher-productivity video principles (more up to date than MPEG-2 Video) are incorporated. H.264/MPEG-4 AVC; A noteworthy breakthrough is presently happening with the presentation of another standard mutually advanced by the ITU and ISO. H.264/MPEG-4 AVC conveys a noteworthy achievement in pressure proficiency for the most part accomplishing around 2 x diminishments in bit rate versus MPEG-2 and MPEG-4 basic profile. In formal tests led by the JVT, H.264 conveyed a coding productivity change of 1.5x or more prominent in 78% of the 85test cases with 77% of those demonstrating enhancements 2x or more noteworthy than and as high as 4 x for a few case. (Minshkind, 2009).

This new standard has been alluded to by various names as it developed. The ITU started work away at H.26L (for long term) in 1997 utilizing major new coding devices. The outcomes were amazing and the ISO chose to work with the ITU to embrace a typical standard under a Joint Video Group. Consequently, you some of the time hear individuals allude to the standard as JVT despite the fact that this is not the formal name. The ITU

affirmed the new H.264 standard in May 2003. The ISO endorsed the standard in October of 2003 as MPEG-4 Section 10, Propelled Video Coding or AVC . The 2x change offered by H.264 makes new market opportunity, for example, the accompanying potential outcomes VHS-quality video at around 600 Kbps. This can enable video conveyance on demand over ADSL lines. An HD motion picture can fit on one conventional DVD as opposed to requiring new laser optics. (Minshkind, 2009.)



Graph 9: H.264 Block Diagram .(Robinson, 2004).

The graph above is an indication of a block diagram that has been discussed above. The Key Features are illustrated clearly too.While H.264 utilizes the same general coding techniques as past standards, it has numerous new features that recognize it from past standards and consolidate to enable enhanced coding productivity. The primary contrasts are abridged in the encoder block diagram in Graph 5 and portrayed quickly beneath: Intra Prediction and Coding: At the point when utilizing intra coding, intra production

attempts to foresee the present block from the neighbouring pixels in contiguous blocks

44

in a characterized set of headings. The distinction between the piece and the best coming about expectation is then coded as opposed to genuine block. This comes in a noteworthy change in intra coding productivity (Robinson, 2004).

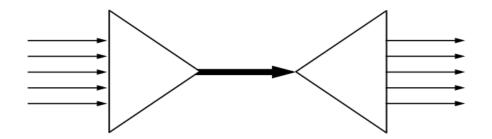
Inter Prediction and Coding: Inter-frame coding in H.264 influences the vast majority of the key standards in prior standards and includes both adaptability and usefulness including different block sizes for movement pay, quarter-pel movement compensation, numerous reference edges, and versatile circle deblocking. Block sizes; Movement compensation can be performed utilizing various distinctive block sizes. Individual movement vectors can be transmitted for blocks as little as 4x4, so up to 32 movement vectors may be transmitted for a single macroblock for the situation bi-directional forecast. Square sizes of 16x8, 8x16, 8x8, 8x4, and 4x8 are additionally upheld. The choice for littler movement pay enhances the capacity to handle fine movement detail and results in better subjective quality including the absence of large blocking artefacts (Robinson, 2004).

Quarter-Pel Motion Estimation; Motion compensation is improved by allowing half-pel and quarter-pel motion vector resolution. Multiple Reference Picture Selection; Up to five diverse reference frames can be utilized for between picture coding bringing about better subjective video quality and more proficient coding. Giving various references can likewise make the H.264 bit stream more blunder strong. Note this element prompts expanded memory necessity for both the encoder and the decoder since various reference edges must be kept up in memory. Adaptive Loop Deblocking Filter: H.264 utilizes a versatile deblocking filter that works on the flat and vertical block edges inside of the prediction circle to uproot antiques brought about by piece expectation errors. The separating is by and large taking into account 4x4 square limits, in which two pixels on either side of the limit may be redesigned utilizing a 3-tap filter. Integer Transform: H.264 utilizes an absolutely number 4x4 spatial change which is an estimation of the DCT rather than a gliding point 8x8 DCT. (Robinson, 2004). Past guidelines needed to characterize adjusting mistake resiliencies for settled point usage of the backwards change. Float brought about by confuses in the IDCT exactness between the encoder and decoder were a wellspring of value misfortune. Quantization and Transform Coefficient Scanning; Change coefficients are quantized utilizing scalar quantization with no enlarged no man's land. Thirty-two diverse quantization step sizes can be picked on a macro block premise like former guidelines however the stride sizes are expanded at an aggravating rate of roughly 12.5%, as opposed to by a consistent addition. The loyalty of chrominance segments is enhanced by utilizing better quantization step sizes contrasted with luminance coefficients, especially when the luminance coefficients are coarsely quantized. Entropy Coding; The baseline profile uses a Universal VLC (UVLC)/Context Adaptive VLC (CAVLC) combination and the main profile also supports a new Context-Adaptive Binary Arithmetic Coder (CABAC). (Robinson, 2004).

The CAVLC is better than past VLC executions however without the full cost of CABAC. Context-Based Adaptive Binary Arithmetic Coding (CABAC): Arithmetic coding uses a probability model to encode and interpret the syntax components, for example, change coefficients and movement vectors. To build the coding effectiveness of number juggling coding, the basic likelihood model is adjusted to the changing insights inside of a video outline, through a procedure called connection demonstrating. Setting demonstrating gives assessments of contingent probabilities of the coding Graphs. Using suitable connection models, the given between Graph excess can be misused by exchanging between distinctive probabilities models, as indicated by as of now coded Graphs in the area of the present Graph. Every sentence structure component keeps up an alternate model (for instance, movement vectors and change coefficients have diverse models). CABAC can give up to around 10% bitrate change over UVLC/CAVLC. (Robinson, 2004).


## 4.4 Multiplexing

Multiplexing is a technique by which various analog message signals or digital information streams are joined into one sign over a mutual medium. The point is to share a costly asset or resource. For instance, in information transfers, a few phone calls may be conveyed utilizing one wire. The multiplexed sign is transmitted over a correspondence channel, which may be a physical transmission medium (e.g. a link). Multiplexing partitions the limit of the abnormal state correspondence channel into a few low-level legitimate channels, one for every message sign or information stream to be exchanged. A converse procedure, known as demultiplexing, can remove the first channels on the collector side. A gadget or device that performs the multiplexing is known as a multiplexer (MUX), and a gadget that performs the converse procedure is known as a demultiplexer (Tremayne, 1997.)



Graph 10: Signal flow in a multiplexer (Tremayne, 1997).

Above is an illustration of the portrayed signal flow in a multiplexer and it is inclusive of static multiplexer too.



Graph 11: Signal flow in a statistical multiplexer. .(Tremayne, 1997).

Multiple low data rate signals are multiplexed over a single high data rate link, then demultiplexed at the other end. In a statistical multiplexer, data blocks are arranged synchronously from variable-rate sources and input buffers smooth fluctuations in input data rates.Other information and headers containing addresses are added to the data blocks from packets afterwards, packets are the fed into the output buffer.

# 4.4.1 Types of Multiplexing

Multiplexing technologies may be divided into several types, all of which have significant variations; Space-division multiplexing (SDM), Frequency-division multiplexing (FDM), Time-division multiplexing (TDM), Code division multiplexing (CDM). Numerous variable bit rate digital bit streams may be exchanged productively over a solitary altered data transfer capacity channel by method for factual multiplexing. This is on concurrent mode time-space multiplexing which is a type of time-division multiplexing. Digital bit streams can be exchanged over a simple channel

by method for code-division multiplexing procedures, for example, recurrence bouncing spread range (FHSS) and direct-arrangement spread range (DSSS) (Tremayne, 1997).

In remote interchanges, multiplexing can likewise be refined through rotating polarization (even/vertical or clockwise/counterclockwise) on each nearby station and satellite, or through staged multi-radio wire cluster consolidated with a different information numerous yield correspondences (MIMO) plan. Space-division multiplexing; In wired communications, space-division multiplexing essentially suggests diverse point-to-point wires for distinctive channels.. Another illustration is an switched star system, for example, the simple phone access system (albeit inside the phone trade or between the trades, other multiplexing strategies are ordinarily utilized) or an exchanged Ethernet system. A third sample is a cross section system. Wired space-division multiplexing is ordinarily not considered as multiplexing. In remote correspondence, space-division multiplexing is accomplished by different radio wire components framing a staged cluster recieving wire. (Tremayne, 1997).

Samples are numerous data and different yield (MIMO), single-information and various yield (SIMO) and various info and single-yield (MISO) multiplexing. For instance, an IEEE 802.11n remote switch with k number of reception apparatuses makes it on a basic level conceivable to correspond with k multiplexed channels, each with a crest piece rate of 54 Mbit/s, subsequently expanding the aggregate crest piece rate with an element k. Distinctive recieving wires would give diverse multi-way engendering (reverberation) marks, making it workable for computerized sign preparing systems to particular diverse signs from one another. These strategies might likewise be used for space differing qualities (enhanced strength to blurring) or shaft shaping (enhanced selectivity) as opposed to multiplexing (Robinson, 2004).

Frequency-division multiplexing: Recurrence division multiplexing (FDM) is inalienably a simple innovation. FDM accomplishes the joining of a few signs into one medium by sending signs in a few particular recurrence ranges over a solitary medium. The range of every info sign is moved to an unmistakable recurrence range. One of FDM's most basic applications is the old customary radio and TV from physical, portable or satellite stations, utilizing the normal climate of Earth, or the digital TV.. A variation innovation, called wavelength-division multiplexing (WDM) is utilized as a part of optical interchanges. Time-division multiplexing; Time-division multiplexing (TDM) is a computerized (or in uncommon cases, simple) innovation which uses time, rather than space or recurrence, to independent the diverse information streams. (Tremayne, 1997.)

TDM includes sequencing gatherings of a couple of bits or bytes from every individual data stream, consistently, and in a manner that they can be connected with the fitting beneficiary.On the off chance that done adequately rapidly, the getting gadgets won't recognize that a percentage of the circuit time was utilized to serve another coherent correspondence way. Consider an application requiring four terminals at an air terminal to achieve a focal PC. Every terminal imparted at 2400 baud, so instead of get four individual circuits to convey such a low-speed transmission; the aircraft has introduced a couple of multiplexers. A couple of 9600 baud modems and one committed simple communication circuit from the airplane terminal ticket work area back to the carrier server farm are likewise introduced. Transporter sense numerous entrance and multidrop specialized strategies are like time-division multiplexing in that different information streams are isolated by time on the same medium, but since the signs have separate sources as opposed to being joined into a solitary sign, are best seen as channel access routines, as opposed to a type of multiplexing (Tremayne, 1997).

The Polarization-division multiplexing; Polarization-division multiplexing uses the polarization of electromagnetic radiation to partitioned orthogonal channels. It is in commonsense use in both radio and optical interchanges, especially in 100 Gbit/s per channel fiber optic transmission system Main article; Orbital precise force multiplexing: Orbital rakish energy multiplexing is a generally new and exploratory strategy for multiplexing various channels of signs conveyed utilizing electromagnetic radiation over a solitary path.[2] It can possibly be utilized as a part of expansion to other physical

multiplexing techniques to significantly grow the transmission limit of such frameworks. Starting 2012 it is still in its initial exploration stage, with little scale lab shows of data transfer capacities of up to 2.5 Tbit/s over a solitary light way. (Tankard, 1998).

The Code-division multiplexing Code (CDM) or spread range is a class of procedures where a few channels all the while have the same recurrence range, and this otherworldly data transmission is much higher than the bit rate or Graph rate. One structure is recurrence jumping, another is immediate grouping spread range. In the recent case, every channel transmits its bits as a coded channel-particular succession of heartbeats called chips. Number of chips per bit, or chips per Graph, is the spreading variable. This coded transmission regularly is proficient by transmitting a one of a kind time-subordinate arrangement of short heartbeats, which are put inside of chip times inside of the bigger piece time. All channels, each with an alternate code, can be transmitted on the same fiber or radio channel or other medium, and no concurrently demultiplexed. (Tankard, 1998).

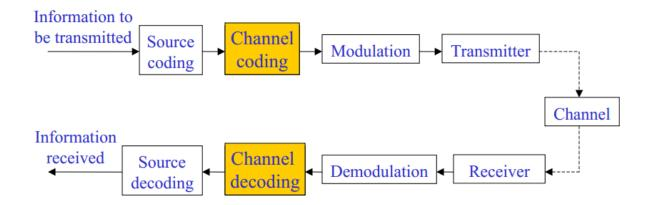
Preferences over ordinary strategies are that variable transfer speed is conceivable (pretty much as in measurable multiplexing), that the wide transmission capacity permits poor sign to-commotion proportion as per Shannon-Hartley hypothesis, and that multi-way spread in remote correspondence can be fought by rake recipients. Code Division Multiplex methods are utilized as a channel access plan, to be specific Code Division Various Access (CDMA), e.g. for cell telephone administration and in remote systems, with the upside of spreading intercell obstruction among numerous clients. Confusingly, the nonexclusive term Code Division Different get to once in a while allude to a particular CDMA based cell framework characterized by Qualcomm (Tankard, 1998).

#### 4.4.2 Use of Multiplexing in Digital Broadcasting

In digital TV and digital radio frameworks, a few variable bit-rate information streams are multiplexed together to an altered bitrate transport stream by method for measurable multiplexing. This makes it conceivable to exchange a few video and sound channels at the same time over the same recurrence channel, together with different administrations. In the digital TV system, this may include a few standard definition TV (SDTV) programs (especially on DVB-T, DVB-S2, ISDB and ATSC-C), or one HDTV, potentially with a solitary SDTV buddy channel more than one 6 to 8 broad Television slot. The device that performs this is known as a measurable multiplexer. In a few of these systems, the multiplexing results in a MPEG transport stream. The more current DVB benchmarks DVB-S2 and DVB-T2 have the ability to convey a few HDTV diverts in one multiplex. Indeed, even the first DVB gauges can convey more HDTV diverts in a multiplex if the most progressive MPEG-4 compressions hardware is utilized. (Tankard, 1998).

On communication satellites which convey broadcast tv network and radio systems, this is known as numerous stations per bearer or MCPC. Where multiplexing is not down to earth, (for example, where there are distinctive sources utilizing a solitary transponder), single channel per bearer mode is utilized. Sign multiplexing of satellite television and radio stations is ordinarily did in a focal sign play-out and uplink focus, for example, SES Stage Administrations in Germany, which gives play-out, computerized documenting, encryption, and satellite uplinks, and in addition multiplexing, for many advanced television and radio stations. In digital radio, the digital Sound TV (Spot) Eureka 147 arrangement of advanced sound television and the in-band on-station HD Radio, FMeXtra, and Computerized Radio Mondiale frameworks can multiplex stations. This is basically required with Spot sort transmissions (where a multiplex is known as a Touch gathering), yet is completely discretionary with IBOC frameworks (Tankard, 1998).

## **4.5 Channel Coding**



Graph 12: Channel Coding in Digital Communication Systems. (Robinson, 2004.)

Channel coding is alluded to the procedures done in both transmitter and collector of an advanced communication system. See illustration above.Channel coding is alluded to the procedures done in both transmitter and collector of an advanced communication framework. The said procedures require designating additional bits, a.k.a. equality bits, and devouring additional data transfer capacity. Utilizing this measure of correspondences assets results in more dependable association between the transmitter and its recipient. There are two strategies to manage channel coding: forward blunder amendment (FEC) and automatic rehash demand (ARQ) . FEC tries to find the errors and correct them on the off chance that it can. In any case, ARQ just finds the blunder and sends a resend solicitation to the transmitter. FEC-based systems are more intricate in correlation with ARQ ones. Clearly, to utilize the advantages of two techniques the mix of the above said arrangements is conceivable. (Robinson, 2004.)

There are two sorts of channel codes; block codes and convolutional codes .Block codes submit k bits in their inputs and advances n bits in their yield. These codes are much of the time known as (n,k) codes. Clearly, whatever coding plan is, it has added n-k bits to the coded piece. In opposition to block codes which are memory-less, convolutional codes are coding calculations with memory. Since their coding rate (R) is higher than the partner in piece codes, convolutional codes are more utilized as a part of practice. Each convolutional code utilizes m units of memory, subsequently a convolutional code is spoken to with (n,k,m) (Robinson, 2004).

In digital communications, a channel code is a comprehensively utilized term generally alluding to the forward mistake adjustment code and interleaving in correspondence and capacity where the correspondence media or stockpiling media is seen as a channel. The channel code is utilized to secure information sent over it for capacity or recovery even in the vicinity of clamor (mistakes). In handy correspondence frameworks, convolution codes have a tendency to be one of the all the more broadly utilized channel codes. The Viterbi calculation gave the premise to the principle deciphering procedure of convolution codes. Square codes have a tendency to be founded on the limited field number-crunching and conceptual variable based math. Piece codes acknowledge a square of k data bits and return a square of n coded bits. (Tankard, 1998).

Normally utilized square codes are Reed–Solomon codes, BCH codes, Golay codes and Hamming codes.Square codes are utilized fundamentally to right or distinguish blunders in information transmission. Some of the time channel coding likewise alludes to other physical layer issues, for example, computerized balance, line coding, clock recuperation, heartbeat forming, channel evening out, piece synchronization, preparing groupings, and so forth. Channel coding is recognized from source coding, i.e., digitizing of simple message signs and information pressure. The hypothesis behind designing and analyzing down channel codes is called noisy channel coding theorem (Tankard, 1998).

#### 4.6 Modulation

Modulation is the procedure of changing one or more properties of an periodic waveform, called the carrier signal (high recurrence signal), with a modulating signal that ordinarily contains data to be transmitted. In information transfers, balance is the procedure of passing on a message signal, for instance a digital bit stream or a simple sound sign, inside another sign that can be physically transmitted. Balance of a sine waveform changes a baseband message signal into a pass band signal. A modulator is a gadget that performs tweak. A demodulator (in some cases finder or demod) is a gadget that performs demodulation, the reverse of balance. A modem (from modulator–demodulator) can perform both operations (Tankard, 1998).

The point of digital tweak is to exchange an advanced piece stream over a simple band pass station, for instance over general society exchanged phone system (where a band pass channel confines the recurrence extent to 300–3400 Hz), or over a restricted radio recurrence band. The point of simple modulation is to exchange a simple baseband (or low pass) signal, for instance a sound sign or television signal, over a simple band pass station at an alternate recurrence, for instance over a constrained radio recurrence band or a digital Broadcasting company station.Simple and advanced adjustment encourage recurrence division multiplexing (FDM), where a few low pass data signs are exchanged all the while over the same shared physical medium, utilizing separate pass band channels (a few diverse transporter frequencies). The point of digital baseband adjustment systems, otherwise called line coding, is to exchange a computerized bit stream over a baseband channel, normally a non-separated copper wire, for example, a serial transport or a wired neighborhood (Okpanachi, 2008).

The point of heartbeat regulation routines is to exchange a narrowband simple sign, for instance a telephone bring over a wideband baseband station or, in a percentage of the plans, as a bit stream over another computerized transmission framework. In music synthesizers, regulation may be utilized to blend waveforms with a broad suggestion range utilizing a little number of oscillators. For this situation the transporter recurrence

is ordinarily in the same request or much lower than the balancing waveform. See for instance recurrence regulation union or ring modulation (Ocholi, 2009).

## **4.7.1 Digital Modulation**

In digital modulation, analog bearer sign is modulated by a discrete sign. Digital balance systems can be considered as computerized to-simple transformation, and the comparing demodulation or discovery as simple to-digitalized change. The adjustments in the transporter sign are looked over a limited number of M option Graphs (the balance letters in order) (Ocholi, 2009). A straightforward illustration: A phone line is intended for exchanging discernable sounds, for instance tones, and not computerized bits (zeros and ones). PCs might however impart over a phone line by method for modems, which are speaking to the computerized bits by tones, called Graphs. In the event that there are four option Graphs (comparing to a musical instrument that can produce four distinct tones, each one in turn), the first Graph may speak to the bit grouping 00, the second 01, the third 10 and the fourth 11. (Ocholi, 2009.)

In the event that the modem plays a song comprising of 1000 tones for each second, the Graph rate is 1000 Graphs/second, or baud. Since every tone (i.e., Graph) speaks to a message comprising of two computerized bits in this sample, the bit rate is double the Graph rate, i.e. 2000 bits for each second. As per one meaning of computerized sign, the adjusted sign is an advanced flag, and as indicated by another definition, the tweak is a type of computerized to-simple change. Most reading material would consider computerized balance plans as a type of advanced transmission, synonymous to information transmission; not very many would consider it as simple transmission (Ocholi, 2009.)

# 4.7.2 Fundamental digital modulation methods

The most fundamental digital modulation techniques are based on keying: PSK (phaseshift keying); a finite number of phases are used. FSK (frequency-shift keying); a finite number of frequencies are used. ASK (amplitude-shift keying): a finite number of amplitudes are used. QAM (quadrature amplitude modulation); a finite number of at least two phases and at least two amplitudes are used. Orthogonal frequency-division multiplexing (OFDM) modulation:The typical modulation systems and the modes of transmission for which they are best suited are listed in Table 4.1.

Mode	Advantage	Disadvantage	Modulation System
Satellite	Wide service area, No	High rain attenuation,	QPSK
	ghost Graphs,	Not suitable for	TC8PSK
	Wideband possible.	mobiles, Limited by	
		satellite power	
		output, nonlinear at	
		high output	
Terrestrial	Area-specific service,	Ghost Graph-	OFDM
	Suited for mobiles,	problem, Complex	8-VSB
	No output restrictions.	channel plan.	
Cable	High-quality network,	No mobile service,	64QAM
	Bidirectional	Cable installation	16-VSB
	transmission	expensive.	
	capability, Wideband		
	possible		

Table 2: Typical modulation systems and the modes of transmission (Dominick, 2009).

In terrestrial systems, other than vestigial side band (VSB) framework, orthogonal frequency division multiplexing (OFDM) is utilized in view of its imperviousness to phantoms created by deferred waves and different elements that deliver obstruction in portable applications. In satellite shows, quadrature stage movement keying (QPSK) or trellis-coded 8-stage movement keying (TC8PSK) is utilized as a result of force restricting at the satellite and the nonlinear qualities of the voyaging wave tube intensifier (TWTA). Since CATV by and large components an astounding transmission system, M-beam quadrature plenty balance (QAM) can be utilized (Dominick, 2009).

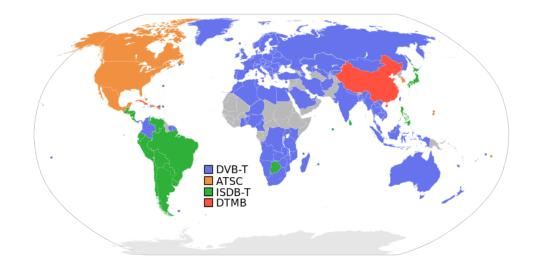
#### **4.8 Digital Terrestrial Systems**

Digital Terrestial Standard is divided into three major systems they are digital Video, broadcasting over Terrestial (DVB-T) ,dvanced television Standard Committee (ATSC) and Integrated Services Digital Broadcasting over Terrestrial (ISDB-T). In the DVB-T framework, the RS code is executed on the MPEG-2 transport stream for external coding combined with a punctured Viterbi Convolution code for internal coding. This mix serves to give mistake security while OFDM transmission gives great multipath execution to the QPSK, 16-QAM, and 64QAM regulated information bearers. Advanced Video Television over physical frameworks second era (DVB-T2) conveyed in 2009, nine years after the original standard amplifies the execution of the prior standard by including LPDC, BCH and interleaving(bit, cell, time and recurrence interleaving) FEC for mistake assurance, star grouping revolution, Various Physical Layer Funnels, expanded interleaving and discretionary Different Data, single Yield (MISO) transmission mode. (Dominick, 2009).

Additionally, it includes a higher tweak level of 256-QAM, utilizes the dynamic star grouping and tone recognition strategies to decrease the Top to Normal Force Proportion (PAPR). DVB-T2 is not by any means the only standard for Computerized Physical TV; in the United States, the Advanced television Standard Committee (ATSC) has

benchmarks which bear its name; in Japan there is the Incorporated Administrations Digital TV Broadcasting (ISDB-T) standard and in China the Computerized Physical Mixed media Broadcast(DTMB) standard is deployed. Similar among these norms is their advancement into the second generation. The advancement of the improvement of the advanced TV measures has freed up range for incorporation of web administrations on the TV channel making boulevard for intelligent administrations, gathering of satellite and link administrations on cell phones prompting particulars for handheld terminals, web convention based broadcasting (Internet Convention TV) and conceivable merging of the television gauges. (Dominick, 2009).

These deeds have utilized front line advances for instance in DVB-S2 and DVB-C2, as far as possible has been almost come to raising questions over a cutting edge's standard. These advances have not come at no expense; even as the nature of substance conveyed by computerized TV has expanded obviously, the yearning by viewers for better review experience and the need to stay aggressive by administration suppliers still eats at the accessible data transfer capacity calling for more range (Dominick, 2009).



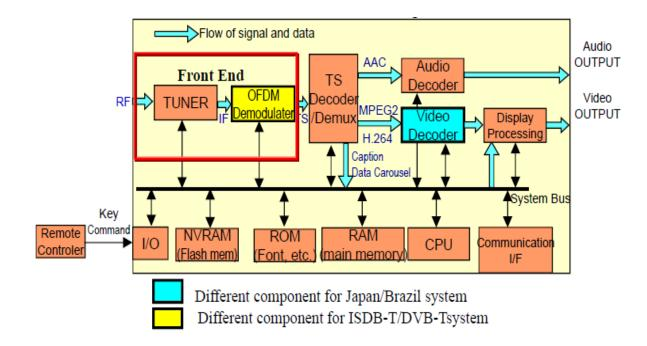
Graph 13: Digital terrestrial television systems worldwide (Dominick, 2009).

Above is an illustration of how digital terrestrial to system is manifest across the globe. The diagram above shows the global Digital Terrestrial Television distribution.

It shows how the DVB-T is dominating in the number of countries that are using it and how the others are used in sparingly less countries. (Dominick, 2009).

ltem ATSC DVB-T ISDB-T Modulation 8VSB-AM OFDM BST-OFDM Hierarchical Non Non Yes transmission Time interleave Non Non Yes Mobile & portable Non DVB-H, Separate Std. One-seg(more than (Needs other frequencies) 20,000,000 was sold) Artificial noise Poor Poor Excellent HDTV Yes Non Yes Data Broadcasting (MHP), MHEG5 Non BML(more than 30,000,000 receivers)

Table 3: Digital broadcasting systems (Dominick, 2009.).



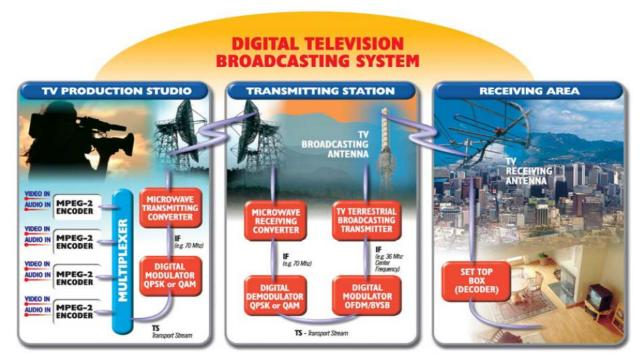
Graph 14: ISDB-T receiver block diagram (Dominick, 2009.)

### 4.9 Signal Broadcast in the Nta

There are two different technology of signal broadcast in the NTA which include; Startimes(Terrestial Standard) and Starsat. This section involves description of the above two types of different technology of signal broadcast. (Dominick, 2009.)

## 4.9.1 Startimes

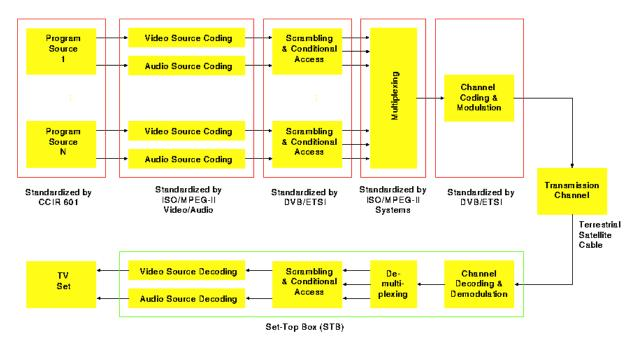
The NTA-Star TV Network, with the working name "Startimes" is a joint endeavor between the Nigerian Television Authority (NTA) and Beijing Star group. It is a key partnership between the biggest Television Network in Africa (NTA), and China's most powerful radio TV endeavor. Startimes utilizes DVB-T2 as the national standard for Terrestrial Digital Television Broadcasts (DTT),MPEG-4 AVC/264 as standard compression position for digital physical TV and Technology Neutral Mobile TV Standard for Portable TV. (Dominick, 2009.)



Graph 15: Structure of the Digital Broadcast System in Nta Using Startimes

NTA Broadcast System consist of the following transmission station, TV production studio **and** Receiving area illustrated above.

(Tankard, Boycott, 1998).

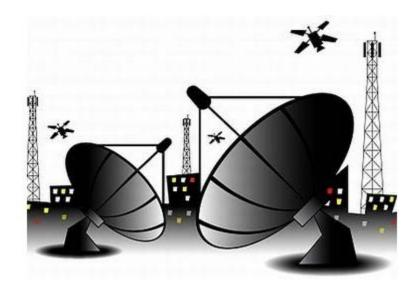


Graph 16: The Digital television Chain. (Tankard, Boycott, 1998).

See above a chain of the digital television signals. TV Production Studio; Sign handling in the NTA begins in the generation studio and the Production hardware are found here. The studio comprises of the gadgets and facilities required to deliver the programming including the video tape recorders (VTR), the movies and tapes required for recording, stockpiling and playback, furthermore the convenient production equipment utilized for on-the-scene reporting. The television production studio produces sound/video programs which are then digitally codified (compressed) by/MPEG-4 AVC standard and multiplexed (that is totaled to make a solitary digital information stream called Transport Stream). The transport Stream is coded (channel coding), which is utilized to ensure information stream sent over it for capacity or recovery even in the vicinity of commotion (errors). This stream is digitally tweaked by regulation plan and transmitted to the television station straightforwardly through a physical transponder (Tankard, Boycott, 1998).

The next is the Transmitting station; The NTA utilizes the Physical Standard of transmission to show sign utilizing the DVB-T2 framework to be exact. This standard uses a system of transmission towers to relay the signal across the entire country. Every

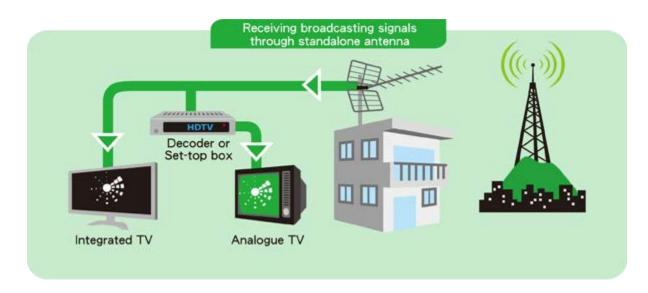
transmission tower has a particular zone of scope, and it is the system of scope that NTA uses to give TV signals the nation over. The transport Stream, as of right now, digitally adjusts an IF transporter (more often than not at 36 or 44MHz) as indicated by the computerized physical television standard OFDM (DVB-T2). The IF bearer is then changed over to the VHF or UHF band, opened up and emanated through the television receiving wire, to be accessible in the accepting region (Akingbulu, 2010).



Graph 17: Transmission Station. (Akingbulu, 2010).

Every transmission tower has a particular zone of scope, and it is the system of scope that NTA uses to give TV signals the nation over, see above. Receiving area: The reception incorporates the reception apparatus which grabs the broadcast signal, the demodulator which restores the modulated signal, and a screen (including speakers for sound) to see the photo. DTTV is received either by means of a computerized set-top box (STB) or coordinated tuner included with TV sets, which interprets the sign got by means of a standard TV reception apparatus. Some set-top-boxes incorporate digital video recorder (DVR) usefulness. Be that as it may, because of recurrence arranging issues, an elevated equipped for accepting an alternate channel bunch (more often than not a wideband) may

be required if the DTTV multiplexes lie outside the gathering abilities of the initially introduced flying. Indoor aerials are much more prone to be influenced by these issues and conceivably need supplanting (Microsoft Enterprise, 2008).



Graph 18: Transmission Station (Microsoft Enterprise, 2008).

The graph above is an illustration of a typical analogue transmission station. It shows how signals are transmitted and the avenues and channels that signal goes through are been received by repeater earth station, strengthened and retransmitted. (Microsoft Enterprise, 2008).

## 4.9.2 Starsat

Starsat is another result of NTA star tv network; it is a Digital Satellite television which utilizes the DTH technology. With StarSat's dispatch, the NTA Network is spreading the entrance of Nigerians to digital TV administration as it would supplement the current DTT administration StarTimes, in upgrading Nigeria's advanced relocation process. This DTH service would be putting forth Nigerians more TV review stations, great sound quality and in addition high picture quality that are attributes of advanced TV. Additionally, it uses a full HD decoder with HD Channels (Tankard, Boycott, 1998).

### 5 SUMMARY AND CONCLUSION

The transition process to digital terrestrial television broadcasting is a very involving one and it calls for the attention of regulators, broadcasting companies the manuufacturers and the audience at large. This section presents a summary of the clear outline of the entire study and overall understanding of the topic.

#### 5.1 Summary

For each good thing to come out successffully, there are likewise various test to bother the improvement. The following are the summary recorded in this analysis; There is another technology with a more effective method for transmitting quality sound and pictures into electronic information. The coming about suggestion or advantages of digital TV over simple include: quality substance generation, great gathering, potential outcomes of colossal range for television, access to web, lets transfer speed, quality sign, supporting distinctive picture configuration and perspective proportion, hearty to clamor simple to scramble signals and so forth. The landing of digital TV in this some portion of the mainland likewise constitutes danger to the old simple gear by rendering some out of date. The utilization of converter box and the low monetary force of both some show station and people to travel advantageously is a major issue (Hanson and Watkins, 2015.)

### **5.2** Conclusion

The International Telecommunication Union, set 2015 as date broadcasting will turn out to be completely digitized. Taking after that due date, Nigeria, through its telecast controllers, NBC, set June 2015 as the country's switchover date. This development caused the raising of a few issues, both locally and globally. Numerous advantages have been related to advanced innovation. It has been found out that digital television offers clearer picture and sound. It likewise empowers different channel gathering. All the more in this way, the signs are less inclined to contortion. The increases are incalculable. Be that as it may, the digitization procedure is confronted with a few difficulties. The masses are not all mindful of what the procedure is about (Akingbulu, 2010).

The budgetary weight is excessively including both for the telecasters and the gathering of people. Further, the political atmosphere in Nigeria stances dread on whether the due date could really be met. By the by, Nigeria can't be said to be falling behind when its due date is contrasted with those of considerably more propelled nations like Australia and the nations of Europe. Thusly, if the arrangements are religiously taken after; if governments go to the guide of the gatherings included by method for financing and endowment, then the street to the digitization should be smooth. Also, mindfulness creation would go above and beyond to upgrade the procedure. In addition, government ought to locate an enduring answer for the force issue. Digitization and force blackout are not good. Nigeria as the goliath of Africa ought to imitate the strategy usage methodologies of other "smaller people" of Africa like Ghana. There is a need to advance, particularly digitally (Hanson, 2015).

#### **5.3 Recommendation**

For fulfillment of digitization of TV in NTA, the following are suggested: There ought to be powerful administration of the range profit that will come about because of the move in a way that conveys the best advantages to the best number of individuals; There ought to be suitable infrastructural digital TV measures that would guarantee similarity on both national and universal levels; The overall population ought to have the capacity to get to and bear the cost of the new programming administration, through the customary Set Top Box; Emphasis ought to be given to compelling preparing and limit improvement in the business; A tireless shopper mindfulness crusade and also purchaser assurance, including controls and circulation of buyer hardware ought to be guaranteed.

# **5.4 Suggestion(s) for future Research**

For future examination, accentuation ought to be given to concentrating on sign preparing of data for digital broadcast concerning Starsat which uses satellite for transmission signal. With StarSat's dispatch, the NTA System is spreading the entrance of Nigerians to digital TV administration as it would supplement the current DTT administration StarTimes, in improving Nigeria's advanced relocation process. This DTH administration would be putting forth.Nigerians more TV survey stations, great sound quality and also high picture quality that are attributes of digital TV.

# **4** REFERENCES

Aihe, O. (2008). HDTV: Nigeria begins digital broadcast journey. Available http://www.odilinet.com/news/source/june/11/315.html. Accessed June 19, 2015 Nigeria Community Radio, (2015) broadcasting policy of the Nigeria communityradio coalition. Available at: http://www.nigeriacommunityradio.org Accessed 15 Jun. 2015.

Akingbulu, A. Bussiek, H. (2010). Public Broadcasting in Africa Series-Nigeria. A survey of Africa Governance Monitoring & Advocacy Project (AfriMap). Open Society Initiative for West Africa (OSIWA) and Open Society Media Programme (OSMP).

Anaeto, S., Onabajo, O. and Osifeso, B. (2008). Models and Theories of Communication. Maryland: African Renaissance Books Incorporated.

Anaeto, S., Onabajo, O. and Osifeso, B. (2012). Model and Theories of Communication. Maryland : African Renaissance Books Incorporated.

Baran, S.J. (2010). Introduction to mass communication, media literacy and culture. New York: McGraw-Hill.

BBC. (2008). Nigeria satellite fails in space. Available: http://www.news.bbc.co.uk/2/hi/Africa. Accessed July 21, 2015

Bunshak, T. (2006). Digital broadcasting is now. NBC News. 8(2).

Cain, T. (2013). UK publishers facing digital challenges. J Direct Data Digit Mark Pract, 14(3), pp.244-248.

Cain, T. (2013). UK publishers facing digital challenges. J Direct Data Digit Mark Pract, 14(3), pp.244-248.

Digitalkenya, (2015). Digital Kenya - Benefits of Digital Migration. Available: http://digitalkenya.go.ke/why-go-digital/benefits-of-digital-migration Accessed 16 Jul. 2015

Digital Broadcasting, (2015). Digital broadcasting history. [online] Available: http://www.wiki.yacapaca.com/index.php/digital Accessed 12 Jun. 2015.

Dominick, J. R. (2009). The Dynamics of Mass Communication: Media in the Digital Age. New York: McGraw Hill.

Dominick, J.R. (2009). The dynamics of mass communication: Media in the digital age (10th ed.). New York: McGraw-Hill.

Donders, K. and Pauwels, C. (2008). Does EU Policy Challenge the Digital Future of Public Service Broadcasting?: An Analysis of the Commission's State Aid Approach to Digitization and

the Public Service Remit of Public Broadcasting Organizations. Convergence: The International Journal of Research into New Media Technologies, 14(3), pp.295-311.

Ekeh, D. (2009). Nigeria television at 50: Challenge of digitization. Available: http://www.tvnews.com/articles\_comment/ekehdesmond.html Accessed July 27, 2015

Faulkner, E. (1983). Improved method of digital/analogue and analogue/digital conversion. Electron. Lett., 19(21), p.896.

Hanson, R.E. (2005). Mass communication: Living in a media world. New York: McGraw-Hill.

Ibulubo, T.G.(2008). Nigeria to switch to digital broadcasting. Available: http://www.africanews.com/site/nigeria\_to\_switch Accessed May 24, 2015

Microsoft Corporation. (2008). 1998: Television: First digital broadcasts are transmitted. Microsoft Encarta Encyclopedia: Microsoft Corporation.

Mishkind, B. (2009). The television history. Available: http://www.oldradio.com/current/bc.tv.htm Accessed June 3, 2015

Ocholi, D. (2009, August 16). A new dawn in the broadcast industry. Newswatch.

Okpanachi, S.O. (2008). Radio development: The case of Radio Nigeria. Paper Presented at the 2008 Commonwealth Broadcasting Association Conference, Nassau.

Oshodin, D. (2009). Nigeria's digital migration a mirage? Available: http://www.bizcommunity.com/articles/157/66/39687.html Accessed May 27, 2015

Robinson, M. (2004). Chambers 21st century dictionary; (rev.ed). Edinburgh: Chambers Harap Publishers Ltd.

R, D. (2015). We Are Changing Broadcasting in Nigeria. Modern Ghana. Available at: http://www.modernghana.com/movie/2594/1/we-are-changing.html Accessed 12 Jun. 2015. Rodman, G. (2006). Mass media in a changing world: History, industry, controversy. New York: McGraw-Hill.

Rodman, G. (2012). Mass Media In A Changing World; History, Industry, Controversy. New York: McGraw Hill.

Tankard, J.W. & Ban, H. (1998), Online Newspapers : Living Up Their Potential? Paper Presented to the Association for Education in Journalism And Mass Communication, Baltimore.

Tremayne, M.W. (1997), The Internet: Is the Medium the Message? Paper Presented to the Association For Education in Journalism and Mass Communication, Chicago.

Udeorah, B. (2008). Setting the roadmap to digitization. NBC News.

Uzor, B. (2008). Experts draw out roadmap for digital migration in Nigeria. Available: http://www.businessdayonline.com/index.php. Accessed July 27, 2015

Watkins, S. (2009). The young and the digital. Boston: Beacon Press.